

CATALOG #		TYPE	
JOB NAME	WATTAGE	VOLTAGE	

SmartLED™ MRI Lighting System

8" RGBW Sealed & Gasketed Downlight

Hybrid MRI and Intraoperative MRI Applications

Specifications

Delivered System Performance

- Nominal lumens: -750L; see photometric data for specific color lumens
- Distribution: WFL
- Quad chip RGBW
- Fully sustainable: removable for servicing

Thermal Management System

Aluminum heat sink and components for cool operation, long life, and low maintenance

SmartLED™ MRI Lighting System Required

- Kirlin DMX remote driver modules, cabinet. and RFI filters required for operation
- Components ordered separately, see MRI-**DMXPS**
- The MRI Configurator can help determine the necessary components

SmartLED™ Emergency Backup System

- EMI-21220 or EMI-03120 available for emergency power
- See specification sheet; order separately

Trim and Lens Assembly

- White aluminum self-flanged trim
- Regressed tempered prismatic spread lens

IP65 Sealed and Gasketed

- Liquid silicone seal between trim and lens Closed cell housing flange gasketing seals trim to housing,
- Closed cell trim flange gasketing seals flange to ceiling,
- Closed cell gasketing on bottom pan seals housing to ceiling O-rings seal stainless steel fasteners to trim

Acrylic Enameled Aluminum Housing

- Rustproof and corrosion resistant: exceeds 1000 hour ASTM 5% salt spray test; all components fully sustainable
- Shallow depth for restricted plenums
- Cool operation extends component life Modular design; visible and fully serviceable through aperture
- Built-in plaster flange

Color & Controls

- Quad chip RGBW LEDs provide rich color palette for full spectrum expression
- DMX control via Kirlin DMX wall panel MRI-

Wall panel ships preloaded with standard scene configuration and presets - consult factory for custom programs

MRR-08328



- Installation & HardwareRequires minimum 18 AWG twisted pair shielded wire from SmartLED MRI driver modules, to filter, and included 35' RJ-45 cable from filter to luminaire
- Recesses in ceilings up to 1-1/8" thick
- Aluminum 27" hanger bars with adjustable mounting brackets (2) supplied.

UL, C-UL (Canada) Listings

- Wet, damp or dry locations, covered ceilings
- Type IC: for direct contact with insulation

IEC & FCC Compliance

• FCC Part 15 certified for EMI/RFI emissions

FIVE YEAR Limited Warranty

Complete fixture, must be installed with all SmartLED™ components















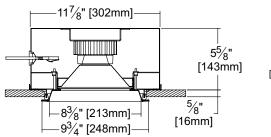
Options and Ordering Configuration

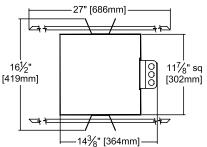
(Example: MRR-08328-1500L-RGB4-BGT)

Must Specify		Optional		
Model	Lumens	CCT & CRI	Trim & Lens Options	Other Options
MRR-08328				
	-750L	-RGB4: RGB + 4000K 80+ CRI	(Blank): White aluminum self-flanged downlight cone with lens above	(Blank): None
				Other Options
			Trim Finishes	-99: Special modification; consult factory
		-BGT: BioGard anti-microbial white	,	
		-BKBG: BioGard anti-microbial black		
		-94: Custom color; consult factory		
			-94BG: BioGard anti-microbial custom color finish	
		Other Trim Features		
		-NS: NSF approved fixture		
		Lens Options		
	-WA: White acrylic (flat) diffuser instead; will produce wide flood distribution			



Dimensions





Ceiling Cut-out 91/4" Dia.

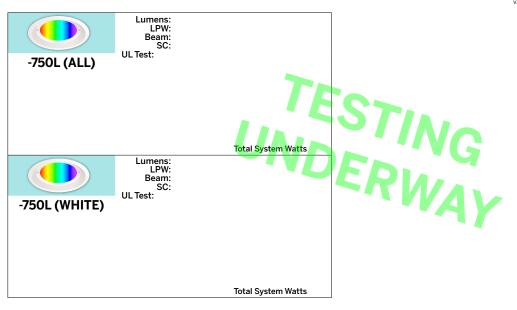
Photometry - Installed Complete Fixture

LM-79 IESNA Certified Photometry from Independent Lab

Photometry from UL Verification Services, Allentown, PA

▲ Cone of Light Key
Dia. (in ft.) shown is where FC value is half the FC at nadir.

Dist. Distance (Ft.) from fixture FC Footcandles at nadir (0°) Dia. Circle of light at 50% of FC



*LED manufacturers maintain a tolerance of +/-7% on flux (lumens) and power (electrical) measurements.