

Direct-Indirect: Regressed Lens for Indoor or Outdoor (Option -86) Use

Features

Lamp

- · Designed for:
 - 1 vertical Triple Tube 26 watt (direct). 1 vertical Triple Tube 26 watt (indirect).
- 4-pin GX24q-3 base.
- See Option -43 for lower wattage.

- · Regulating electronic high power fact thermally protected, eng
- Starting temperatur
- Built-in RI
- two circuit wiri
- Fuse

 Available as Option -FS. Al Reflector

• Specular Alzak® aluminum reflectors


- Trim Assemblies (Direct and Indirect
- White grooveless flare trim.
- · Self-flanged trim.
- · Regressed prismatic, tempered low brightness C#73 spread distrib

 Optional black OptiGroom fresnel lens; anopa available

nstallation

- wall bracket ext

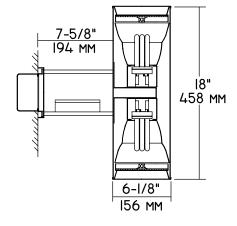
Year Limited Warranty



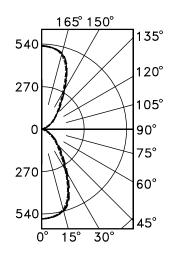
Architectural Aesthetics Direct / Indirect

Performance at









THE KIRLIN COMPANY

3401 EAST JEFFERSON AVENUE • DETROIT, MICHIGAN 48207-4232 (313) 259-6400 • Fax: (313) 259-9409 OR (313) 259-3121 • www.light-link.com/kirlin

SECOND CENTURY SERIES TRIPLE TUBE COMPACT FLUORESCENT LIGHTING MAXIMUM WATTAGE

CATALOG NUMBER

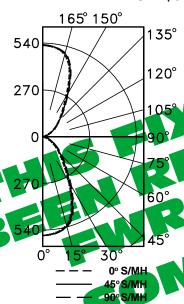
1 Triple 26 / 1 Triple 26 WR80640

KIRLIN

Detailed Photometry - Installed Fixture

FROM I.T.L. (BOULDER, CO) TEST NUMBER 43979

WR80640 *LER = 25.2 •AEC = \$9.52



EFFICIENCY = 41.3%

* LER = Luminaire Efficiency Rating

LER = Luminaire Effic. x Total Lamp Lumens x Ballast Facto

 AEC = Annual Energy Cost per 1000 lumen (based on 3000 hours use @ \$0.08 KWH).

CANDLEPOWER DISTRIBUTION

| | 0.0 | 22.5 | 45.0 | 67.5 | 90.0 |
|-----|-----|------|------|-------------|------|
| 0 | 528 | 528 | 528 | 528 | 528 |
| 10 | 510 | 514 | 514 | 516 | 514 |
| 30 | 290 | 301 | 298 | 313 | 308 |
| 50 | 76 | 82 | 78 | 88 | 88 |
| 70 | 20 | 22 | 23 | 25 | 25 |
| 90 | 0 | 0 | Ó | 0 | - 0 |
| 110 | 24 | 26 | 26 | 28 | 27 |
| 130 | 86 | 93 | 90 | 96 | 95 |
| 150 | 343 | 359 | 357 | 3 77 | 371 |
| 170 | 558 | 559 | 558 | 5 59 | 558 |
| 180 | 570 | 570 | 570 | 57 0 | 570 |

CIENTS OF LIT ON

| 4 | RF | | | | | | | |
|---|----|-----|------------|----------|----|----|----|----------|
| | RC | | | | | | | |
| | | (a) | 100 | 30 | | | 9 | 10 |
| ĺ | | 41 | 39 | 38 | 36 | 30 | 29 | 29 |
| ١ | 2 | 37 | 3 5 | 33 | 31 | 27 | 26 | 29 25 |
| | 2 | 35 | 31 | 28 | 26 | 25 | 23 | 22 |
| | | 32 | 28 | 28 25 | 23 | 22 | 20 | 19 |
| | 5 | 30 | 25 23 | 22 | 20 | 20 | 18 | 17 |
| | - | 28 | 23 | 20 | 18 | 19 | 17 | 15 |
| | | 26 | 21 | 18 | 16 | 17 | 15 | 14 |
| 1 | 8 | 24 | 19 | 16 | 14 | 16 | 14 | 12 |
| | 9 | 22 | 18 | 15 | 13 | 15 | 13 | 11 |
| | 10 | 21 | 16 | 14 | 12 | 14 | 12 | 10 |

Options

- -13 Clear 1/8" flat polycarbonate below, with tempered prismatic flat C#73 lens above.
- Prismatic 3/16" high strength acrylic instead.
- -18 Anopal flat glass. Not enameled. Diffusing.
- -20 White 1/2" cube eggcrate aluminum louver.
- White translucent flat polycarbonate instead.
- -35 Silver enameled luminaire finish.
- -36 Gold enameled luminaire finish.
- -37 Dark Bronze enameled luminaire finish.
- -38 Black enameled luminaire finish.
- -39 Consult factory for availability of installed electronic dimming ballast for 26 or 18 watt or for quantity and type required. Also see Options -84, -LE and -WD.
- -43 Lower wattage triple tube. Specify 18 watt

- (direct and / or indirect).
- -45 Gasket between trim and housing.
- Gasket between trim and lens.
- -58 277 volt 60 Hz. ballast instead.
- -75 Remote emergency "Ni-Cad" battery pack. Controls one lamp. 4 feet of flex provided for maximum mounting distance. For indoor use.
- -76 Drop white polycarbonate diffuser instead.
- -84 Fixture wired for two circuits. See Option -FD.
- -86 Prismatic glass WeatherCap for indirect position of luminaire; for installation in areas exposed to weather. Gasketed. Required for "Wet" label.
- -94 Custom color luminaire or lens / trim used in either position. Specify part(s). Consult factory.
- -97 Other voltage ballast. Consult factory.
- -99 Special modification. Consult factory.
- -CW Cold weather electronic HPF ballast. -18°C to -20°C (0°F to -5°F).
- -FD Double Fused primary. One per ballast.

- Replaceable. For use with Option -84.
 -FR Fresnel tempered lens instead. Concentric
- prisms.
 -FS Fused primary. One per fixture. Replaceable.
- Aids servicing.
- FT Flat white trim instead. With tempered prismatic flat C#73 spread lens or specify optional lens.
- -LE With 4-pin electronic Triple Tube amalgam lamp. 82 CRI and 10,000 hour life. 3500°K or consult factory for 2700°K, 3000°K or 4100°K. Specify wattage and color temperature.
- OptiGroove black seamless tapered aluminum trim assembly with tempered C#73 flat lens or specify optional lens. White trim, self-flanged.
- -WD Consult factory for availability of Wall Dimmer for use with Option -39.

SUBMITTAL DATA

APPROVAL STAMP

| JOB NAME | | | | | | |
|----------------|---------|--|--|--|--|--|
| TYPE | | | | | | |
| WATTAGE | VOLTAGE | | | | | |
| CATALOG NUMBER | | | | | | |
| | | | | | | |

LIMITED WARRANTY; CATAL OGED KIRLIN FIXTURES ARE WARRANTIED FREE OF DEFECTS IN WORKMANSHIP OR MATERIAL FOR THREE YEARS FROM DATE OF PURCHASE, INSTALLED TO N.E. C., IN NORMAL USE, Manufactures prices on presentation of proof of purchase and delective fixture at the offices of manufacturer within three years of original shipment, Liability of manufacturer is limited to the foregoing, and manufacturer shall not be liable for any other damages, direct or indirect, sustained on to the buyer in place of each office warranty and a state of the foregoing. And manufacturer shall not be successful to the contracturer will render the warranty void.