

(CATALOG #		TYPE
,	JOB NAME	WATTAGE	VOLTAGE

9" **A21** 150 WATT MAXIMUM 1

SR00941

MRI Surface Cylinder

Uniform Illumination

Features

Non-Magnetic Lamp

- Designed for:
 - 150 watt (max.) frosted A-21 (by others).
- Dimmable (controls by others).
- For operation on D.C. circuits.

Non-Ferrous Socket

- Glazed porcelain medium base horizontal.
- Nickel plated brass screw shell.
- · Silicone leads.

Reflector

• Specular Alzak® aluminum.

Trim Assembly

- · Smooth white seamless tapered aluminum flare trim.
- Self-flanged trim interlocks with housing.
- · Prismatic low brightness, spread distribution C#73 lens.
- · Optional lenses available, see Options.

Housing

- · Seamless white acrylic enameled aluminum.
- · No visible cylinder hardware. Optional colors.
- Cool: Dissipates heat across entire surface
- Rustproof: Exceeds 1000 hour ASTM 5% salt spray test.

Outlet Box

• By contractor. Must be non-magnetic.

Installation

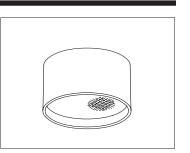
- · Center point mounting with snug fit to ceiling.
- Mounting hardware furnished.
- Non-ferrous wall bracket optional, see -WB.

UL, C-UL (Canada) Listings

• Wet, damp or dry locations, covered ceilings.

Three Year Limited Warranty

· Complete standard fixture.

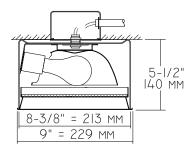


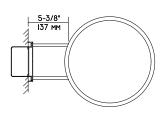
Surface Round Lensed MRI

NOT RESTRICTED TO END-OF-RUN USF

Performance at a Glance

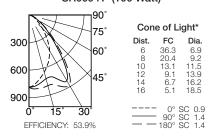
SR00941





Representative View With optional wall bracket (Option -WB)

SR00941 (100 Watt)



Dia. (in ft.) shown is where FC value is half the FC at nadir.

Cone of Light Key Distance from fixture Footcandles at nadir (0°) Circle of light at 50% of FC

THE KIRLIN COMPANY

3401 EAST JEFFERSON AVENUE • DETROIT, MICHIGAN 48207-4232 (313) 259-6400 • Fax: (313) 259-9409 or (313) 259-3121 • www.kirlinlighting.com

HEALTHCARE FACILITY & PATIENT LIGHTING

MAXIMUM WATTAGE

1 A21 150

CATALOG NUMBER

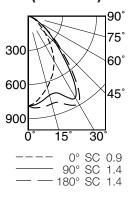
SR00941



Detailed Photometry - Installed Fixture

Photometry from I.T.L., Boulder, CO

SR00941 (150 Watt)



EFFICIENCY: 53.9%

С	CANDLEPOWER DISTRIBUTION								
	0.0	45.0	90.0	135.0	180.0				
0	789	789	789	789	789				
5	756	755	778	800	808				
15	645	662	719	774	797				
25	519	625	780	863	861				
35	365	502	398	787	756				
45	209	275	349	420	395				
55	103	136	176	192	179				
65	58	63	74	81	83				
75	15	17	19	22	21				
85	0	0	0	0	0				
90	0	0	0	0	0				

C	COEFFICIENTS OF UTILIZATION							
RF	20							
RC	80				50			
RW	70	50	30	10	50	30	10	
1	60	58	56	55	55	53	52	
2	56	52	50	47	50	47	45	
3	52	47	44	41	45	42	40	
4	48	43	39	36	41	38	35	
5	45	39	35	32	37	34	31	
6	42	36	31	28	34	31	28	
7	39	33	28	26	31	28	25	
8	36	30	26	23	29	25	23	
9	34	28	24	21	27	23	21	
10	32	26	22	19	25	22	19	

ITL TEST #46995

Options

- -18 Anopal flat glass. Diffusing.
- Louver, aluminum, egg-crate. 1/2" cube.
 White.
- -35 Natural Aluminum enameled housing finish instead.
- -37 Dark Bronze enameled housing finish instead.
- -38 Black enameled housing finish instead.
- 44 Black OptiGroove regressed trim assembly instead; white self-flange. With C#73 lens or add optional lens. Also see Option -94.
- -46 Gasket between trim and lens.
- -80 2" concealment collar for mounting luminaire beneath surface outlet box. 1/2" T.S. KO's.
- -89 Sealed top for use with Option -WB.
- -94 Custom color specify parts. Consult factory.
- -99 Special modification. Consult factory.
- -FR Fresnel lens instead. Concentrates light.
- -TC Teflon safety coating for specified lens.
- -WB Wall bracket mount instead. Also see -89.

SUBMITTAL DATA

APPROVAL STAMP

JOB NAME

TYPE

WATTAGE VOLTAGE

CATALOG NUMBER

LIMITED WARPANITY. CASTAL COED KRILL NETTIN LIFES, A PER EXCHANGE TO IN WORKANANSHI OR MATERIAL TO IN LIFE YEARS FROM DATE OF THREE YEARS FROM THE YEARS FROM THE YEARS FROM THREE YEARS FROM THE YEARS F