KIRLIN RECESSED ROUND: TRIPLE TUBE 32 WATT COMPACT FLUORESCENT

White flare trim

inface area.

Prewired outlet

fi

/ te

emovable trim assembl

plaster frame.

Rustpro

galvaniz

tallation

louve

Housing

brightness C#73 spread distribut Torsion springs retain sr

vlic or polyca

ates heat

tire luminaire serviced thro

140

openina

iminum

iour ASTM 5°

9"

ilable

See Optic

RR90944

1 Triple 32

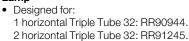
RR91245

2 Triple 32

Regressed Lens Triple Tube High Output



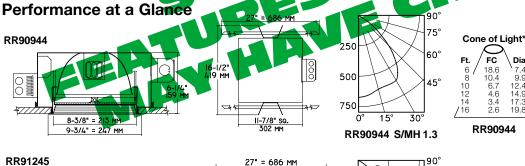


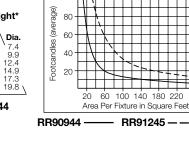


- 4 pin GX24q-3 base.
- 90% lumen output maintained at ballast minimum operating temperature.
- Flicker-free starting, high ligh 9
- excellent color rend
- High efficience g cost See Optior watta
- Ballast
- Regulating electr ower factor, d. -10°C thermally p s than
- Sir le circuit wiring (RR91 245). Optional two-circuit wiring. See Option -84)
- 120 volt standard or see optional voltages.
- Dimming optional. (See Option -
- Visible and easily serviced in all ceilinas
- Fuse
- Available as Option -F<u>S</u> (s (double - RR91245 or
- Reflector Specular Alz uminum.
- Trim Assembly
- Seamless tapered black OptiGr ove with white flange. Self-flanged trim.
- Prismatic tempered, shock-resisting



listed. Acce





4% Efficiency

Incandescent Equivalent

Multiple Fixture FC Calculator **

56% Efficiency

150 Watt Incandescent Equivalent

27" = 686 MM 75° Cone of Light* 850 G 60° 000FC Et Dia. 18-1/4' 8-3'/8" 213 MM 000 69.2 38.9 24.9 17.3 6 8 10 12 14 5.4 7.2 1700 464 MM 45° 9.0 10.8 4111 2550 12.7 12.6 11-3/8" = 289 MM /16 9.7 14.4 15 30 12-5/8" = 321 MM += RR91245 S/MH 1.0 RR91245 <u>|3-1/4" so.</u> 337 mm

Cone of Light Key Distance from fixture FC Footcandles (average) Dia. Circle of light at 50% of FC

- Dia. (in ft.) shown is where FC value is ball the FC at nadir.
 Based on RCR2; ceiling 70%; wall 50%; floor 20%. Use S/MH shown for each fixture.
- Distribution curve and S/MH data shown are 90° to lamp axis.

KIRLIN COMPANY THE

3401 EAST JEFFERSON AVENUE • DETROIT, MICHIGAN 48207-4232 (313) 259-6400 • Fax: (313) 259-9409 OR (313) 259-3121

CENTURY SERIES ARCHITECTURAL COMPACT FLUORESCENT LIGHTING

MAXIMUM WATTAGE

1 Triple 32 2 Triple 32 **CATALOG NUMBERS**

RR90944 RR91245

THE KIRLIN COMPANY RESERVES THE RIGHT TO CHANGE, WITHOUT NOTICE, DETAILS OR SPECIFICATIONS IN PRODUCT DESIGN.

RECESSED ROUND: TRIPLE TUBE 32 WATT COMPACT FLUORESCENT

Detailed Photometry - Installed Fixture

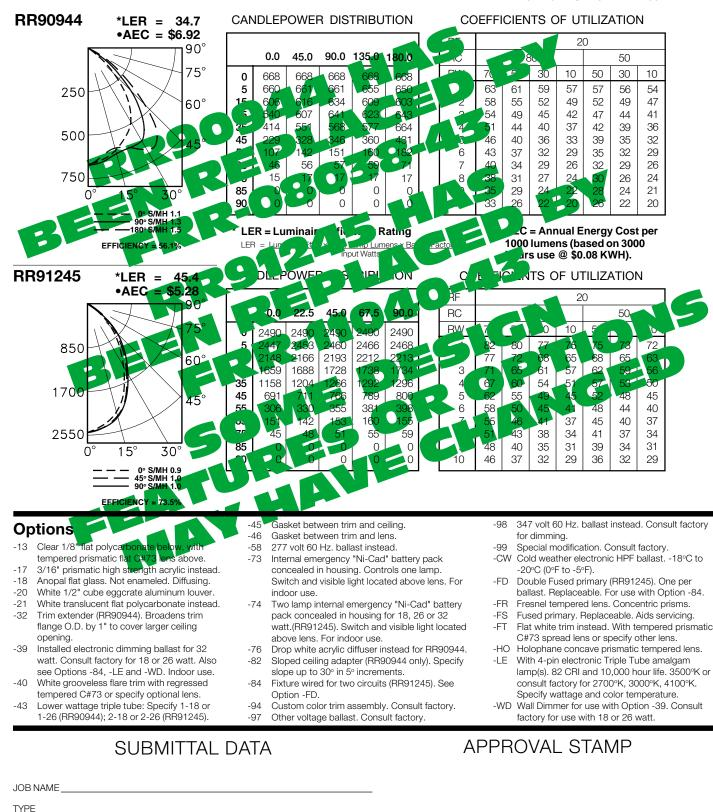
VOLTAGE

WATTAGE .

CATALOG NUMBER

RR90944 RR91245

> FROM I.T.L. (BOULDER, CO) RR90944: TEST NUMBER 42088 RR91245: TEST NUMBER 42087



LUMTED WARRANTY: CATALOGED KIRLIN FXTURESARE WARRANTED FREE OF DEFECTS IN WORKMANS HIP OR MAT the purchase price on presentation of proof purchase and detexive fixture at the endfress of manufacturer within the wars of organisationment. Labitity of to the buyer in place of allother warrantes, expressed or implied. Safler does not warrant as to mechantability of these for a particular use, nor will any oral from the manufacturer will render the warranty of a

TERIAL FOR THREE YEARS FROM DATE OF PURCHASE. If manufacturer is limited to the foregoing, and manufacturer shall not be 1 statement constitute a warrarity or amend this specific warranty. Abnorn

INSTALLED TON.E.C. iable for any other damages, or nal use, abuse of the fixture, in

., IN NORMAL U , direct or indirect, s improper installatio

USE. Manufacturer at his option sustained or suffered by purchase on, or repair, or modification of the

fixtu