Shallow Plenum Wall Wash

Features

Lamp

- Designed for: 2 horizontal Quad 26 watt: RR90727. 2 offset Quad 26 watt: RR90728.
- 2 pin G24d-3 base.
- See Option -43 for lower wattage.

Ballast

- Thermally protected, encased and potted standard.
- High power factor standard.
- Single circuit wiring. Option wiring. (See Option
- 120 volt standard
- Dimming optional. e option
- Electronic optional. (See
- Visible and easil

Fuse

Refl

RR90727

- Etched and anodized outer reflector. Fo uniform wall washing (RR90727)
- Specular Alzak® upper refle Self-flanged low iridescence
- aluminum inner/lower reflect
- Reflector assembly adjusts from for precise wall washing.
- Optional SofTex Champagr

lower reflectors available.

Lens (RR90728 only)

• 1/8" acrylic linear lens. Spreads wall wash light uniformly.

Housing

- Acrylic enameled
- Cool: Dissipates ted
- Exceeds 1

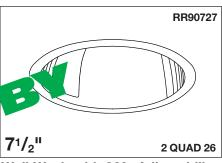
ough fixture el. UL list

- hanger bars
- Fully adjust


ada)

anch circuit conducto

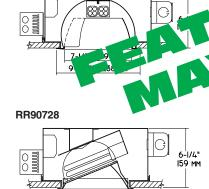
r ∟imited Warrant nplete standard



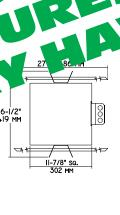
Wall Wash with 360° Adjustability Type IC with 2 Twin 13 Watt

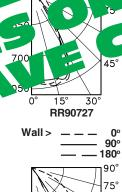


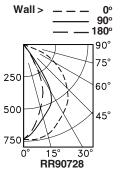
Performance at a Glance



7-1/2" = 190 MM 8-5/8" = 219 MM









SINGLE FIXTURE MULTIPLE FIXTURES 3' CENTERS FIXTURE INSTALLED 3' FROM WAL 13.0 16.6 26.4 16.8 26.4 25.1 24.7 25.1 22.7 23.8 22.7 19.6 14.5 17.5 15.6 13.2 12.2 29.2 27.1 29.2 30.3 33.5 30.3 30.5 30.2 30.5 2.5 26.8 26.3 26.7 23.2 23.0 22.9 20.3 20.3 19.9 18.0 17.9 17.5 16.0 15.8 15.4 20.2 20.6 20.2 17.9 17.8 17.9 15.9 15.7 15.9 14.0 14.0 14.0 12.0 12.5 12.3 9.6 7.3 5.8 4.7 9.2 7.1 5.6 6.1 5.4 4.6 4.0 4.1 4.1 3.9 4.6 RR90728

THE KIRLIN COMPANY

3401 EAST JEFFERSON AVENUE • DETROIT, MICHIGAN 48207-4232 (313) 259-6400 • Fax: (313) 259-9409 or (313) 259-3121


CENTURY SERIES ARCHITECTURAL COMPACT FLUORESCENT LIGHTING MAXIMUM WATTAGE

2 Quad 26 2 Quad 26 **CATALOG NUMBERS**

RR90727 **RR90728**

Detailed Photometry - Installed Fixture

FROM I.T.L. (BOULDER, CO) RR90727: TEST NUMBER 41194 RR90728: TEST NUMBER 38062



CANDLEPOWER DISTRIBUTION

	0.0	90.0	180.0	270.0	
0 5 15 25 35 45	949 987 995 808 528 306	949 956 948 917 565	949 978 1034 934 422	949 934 928 82	I.
55 6 7 90	35 35 80 26	37	9 26	17 0	3


COEFFICIENTS OF UTILIZATION

RF	20						
RC	80					50	
RW	70	50	30	10	50	30	10
1	43	42	41	40	40	39	38
?	41	39	7	35	37	35	34
3	38		2	31	34	32	30
1	36	00	30	28	31	29	27
19	34	00	27	25	29	27	25
	32	28	25	23	27	25	23
7	30	26	23	21	25	23	21
	28	24	21	20	23	21	19
9	7	24 22	20	18	22	20	18
J	25	21	18	17	21	18	17

-1 umi

no Lumens x Ballast

AEC = Annual Ener Cost per 000 lumen hours u



			\sim			
			1			
	. 🖕	45	J.U	135.0		
		734		3/1-	134	
	744	3	9	ال	708	
15		المالعات	305	539		
2	P 47	J28	510		61	
3	505	545	234		118	
45	460	B	07	30	46	
F	3 <u>4</u> ⊲		54	23	10	
12/E	36	28	55	10		
75	34	8	9			
85	2	C			0	
90		1 3		0		
il nated My Diers						

	20						
i.C	80					50	
DW	•	50	30	10	50	30	10
1		29	28	27	27	26	26
3	28	26	25	23	25	24	23
	26			21	22	21	1
4	32	20	10	18	21		1
		18	18	5		16	15
	20	10	5	1	16	10	7
8		\	14	12	10		1
9	40	15	13	1	14	\	11
10	17	11		_/		12	11

Champagne Gold: CP x .90 ex Wheat: CP x .87

Options

- -30 White self-flanged lower ref
- -31 White flange (only)
- -32 Trim extende to cover l
- -39 Installed C electronic amming ba
- Lower wattage: Specif -43
- ge. Stops dust -45 Gasket above reflector streaks on ceiling.
- 277 volt 60 Hz. ballast instead.
- -70 SofTex Clear softly etched self-flanged lower reflector. Resists smudges. (CP x .93)
- SofTex Dune softly etched self-flanged lower reflector. Resists smudges. (CP x .87)
- Internal emergency "Ni-Cad" battery pack concealed in housing. Controls one lamp.

- ted inside side upper r indoor use.
- p emergency "Ni-Cad" battery use with 4-pin electronic lamps only.
- use with Option -96.
- Extension collar for up to 2" thick ceilings.
- Sloped ceiling adapter. Specify slope up to 30° in 5° increments.
- Fixture wired for two circuits. See -FD and -RD.
- SofTex Champagne Gold softly etched selfflanged lower reflector. Resists smudges. (CP x .90)
- SofTex Wheat softly etched self-flanged lower reflector. Resists smudges. (CP x .87)
- Specular Pewter or Umber or specified custom color self-flanged lower reflector. Consult

- Regulating electronic high power factor 0°F single -96 circuit Quad ballast instead. See Options -74, -84 and -LE.
- -97 Other voltage ballast. Consult factory.
- 347 volt 60 Hz. ballast instead. Consult factory for
- -99 Special modification. Consult factory
- -DW Double wall wash 180° opposite.
- Double Fused primary. Replaceable. Use with -84.
- Fused primary. Replaceable. Aids servicing.
- With 4-pin electronic lamps for use with Options -39, -74 or -96. 2700°K or consult factory. Specify wattage and color temperature.
- With lamps. 2700°K or consult factory. Specify wattage and color temperature. Also see -LE.
- Double radio interference filter. Use with -84.
- -RF Radio interference filter. Eliminates feedback.
- -WD Wall Dimmer for use with Option -39.

SUBMITTAL DATA

APPROVAL STAMP

JOB NAME	
TYPE	
WATTAGE	VOLTAGE
CATALOG NUMBER	

IMITED WARRANTY: CATALOGED KIRLIN FXTURES ARE WARRANTIED FREE OF DEFECTS IN WORKINSHIP OR MATERIAL FOR THREE YEARS FROM DAVIE OF PURCHASE THE DEFECTS IN WORKINSHIP OR MATERIAL FOR THREE YEARS FROM DAVIE OF PURCHASE THE DEFENCE OF THE PURCHASE PROPERTY OF THE PURCHASE OF THE DEFENCE OF THE PURCHASE OF , INSTALLED TON.E.C. liable for any other damages. , IN NORMAL USE. Manufacturer at his option sustained or suffered by purchas on, or repair, or modification of th