IRLIN

Popular Open Downlights: 71/2" Aperture

Features

Lamp

- · Designed for:
 - 2 horizontal Twin Tube 13 watt: RR90706.
 - 2 horizontal Quad 26 watt: RR90707.
- 2 pin GX23 base: RR90706. 2 pin G24d-3 base: RR90707.
- See Option -43 for lower wattage.

- Thermally protected, encased and potted
- High power factor standard.
- Single circuit wiring. Optional two-cir. wiring. (See Option -84)
- 120 volt standard or
- Dimming option

Available (double).

Reflector

RR90706

- Self-flanged low iridescence specular Alzak® aluminum.
- Optional SofTex softly etched Cle Dune, Champagne Gold or Wheat available.

• Optional OptiGroove assembly available.


Housing

- Acrylic enameled aluminum.
- Cool: Dissipates heat across entire surface area. Ventilated.
- Rustproof: Exceeds 1000 hour ASTM salt spray test.
- Entire luminaire service reflector.
- enin
- ilt-in plast

- ket bracket adjust stallation.
- cesses indoor or outdo locations.

UL, C-UL (Canada) Listing

Three Year Limited W

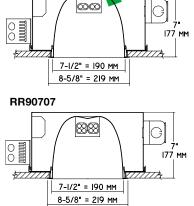


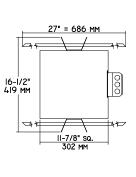
Type IC or Direct Contact with Insulation

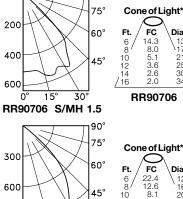


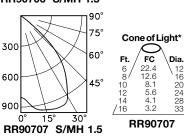
Watt Incandescent Equivalent **Dimming Optional**

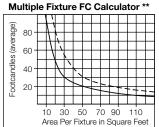
Performance at Glance











RR90706 ---— RR90707 — —

Cone of Light Key

Distance from fixture Footcandles (average) **Dia.** Circle of light at 50% of FC

Dia. (in ft.) shown is where FC value is

Based on RCR2; ceiling 70%; wall 50%; floor 20%. Use S/MH shown for each fixture.

Distribution curves and S/MH data shown are

THE KIRLIN COMPANY

3401 EAST JEFFERSON AVENUE • DETROIT, MICHIGAN 48207-4232 (313) 259-6400 • Fax: (313) 259-9409 or (313) 259-3121

CENTURY SERIES ARCHITECTURAL COMPACT FLUORESCENT LIGHTING MAXIMUM WATTAGE

FC

14.3 8.0

RR90706

21

2 Twin 13 2 Quad 26 **CATALOG NUMBERS**

RR90706 RR90707

9

10

28

25

20

18

47 46

43 42

39 38

36 34

33 31

30

27

24 23

22

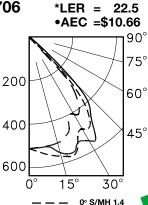
LIMITED WARRANTY: CATALOGED KIRLIN FIXTURES, or repair such lixture or refund the purchase price on presentation of pro by purchaser or rapy person. This warranty is supplied to the buyer in place or repair, or modification of the fixture without prior written authorization.

Detailed Photometry - Installed Fixture

FROM BALL LABS

FROM I.T.L. (BOULDER, CO) RR90706: TEST NUMBER 35782 RR90707: TEST NUMBER 5830

RR90706



CANDLEPOWER DISTRIBUTION

	0.0	45.0	90.0	135.0	180.0
0	513	513	513	513	513
5	526	527	524	516	509
15	560	554	545	507	474
25	491	570	488	509	404
35	476	478	516	434	390
45	263	345	349	323	211
55	25	25	22	22	20
65	10	9	9	9	9
75	4	4	4	4	4
85	1	1		1	1
1	0	0	0	0	0

COEFFICIENTS OF UTILIZATION

RF	20						
RC	80						
RW	70	50	30	10	è		10
1	62	61	59	58	57	56	55
2	59	56	54	52	53	52	50
2	56	52	49	47	50	47	46
	53	48	45	42	46	44	42
	49	44	41	38	43	40	38
6	46	41	37	35	40	37	34
	43	37	34	31	36	33	31
7 -	40	34	31	28	33	30	28
	37	31	27	25	30	27	25
10	35	29	25	22	28	24	22

- Efficiency F
- AEC = Annual Energy Cost per s (based on 3000 \$0.08 KWH)

43

35

31

28

26

41 39

28

25 23

40 37

37 33

34 31

31

28

25 22 20

23

41

38

36

33

31

28

45

41

38

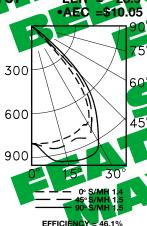
35

33

30

27

25



RIBUTION

		•			
	0.0	22.5	45.0	67.5	90.0
0	808	808	808	808	808
5	834	829	832	848	848
45	829	912	950	966	968
DF.	793	924	929	963	988
35	749	809	824	831	841
15	881	410	456	498	50 8
	20	26	24	24	22
	9	7	7	6	6
75	0	0	0	0	0
35	0	0	0	0	0
90	0	0	0	0	0

Estimated Multipliers

- SofTex Clear: CP x .93 SofTex Dune: CP x .87
- SofTex Champagne Gold: CP x .90 SofTex Wheat: CP x .87CP x .85
- Black OptiGroove: CP x .75

6

8

9

10

Options

- -31 White reflector trim, self-flanged.
- Trim extender. Broadens trim flange O.D. by 1" to cover larger ceiling opening.
- Installed Q26 or Q18 (with Option -43) electronic dimming ballast for RR90707. Consult factory for quantity and type required. Also see -LE and -WD.
- -43 Lower wattage: Specify 2TT9 watt (RR90706); 2Q18 watt (RR90707).
- Gasket above reflector flange. Stops streaks.
- -58 277 volt 60 Hz. ballast instead.
- SofTex Clear self-flanged reflector. (CP x .93) -70 SofTex Dune self-flanged reflector. (CP x .87)
- Internal emergency "Ni-Cad" battery pack concealed in housing. Controls one lamp.
 - Switch and light unobtrusively located inside

- reflector. For indoor use.
- -74 Internal 2 lamp emergency "Ni-Cad" battery pack for use with 4-pin electronic lamps only (RR90707). Use with Option -96.
- Extension collar for up to 2" thick ceilings. -79
- -82 Sloped ceiling adapter. Specify slope up to 30° in 5° increments.
- -84 Fixture wired for two circuits. See -FD and -RD.
- SofTex Champagne Gold self-flanged reflector. -90 (CP x .90)
- -91 SofTex Wheat self-flanged reflector. (CP x .87)
- Specular Pewter or other specified custom color self-flanged reflector. Consult factory.
- -96 Regulating electronic high power factor 0°F single circuit ballast instead for RR90707 only. See Options -74, -84 and -LE
- Other voltage ballast. Consult factory.

- -98 347 volt 60 Hz. ballast instead. Consult factory for
- Special modification. Consult factory.
- Double Fused primary. One per ballast. Replaceable. For use with Option -84.
- Fused primary. One per fixture. Replaceable. Aids
- With 4-pin electronic lamps for use with -39, -74 or -96 (RR90707). 2700°K or consult factory. Specify wattage and color temperature.
- -LP With lamps. 2700°K or consult factory. Specify wattage and color temperature. Also see -LE.
- OptiGroove black seamless tapered aluminum assembly. White trim, self-flanged. (CP x .75)
- Double radio interference filter. Use with -84.
- Radio interference filter. Eliminates line feedback.
- -WD Wall Dimmer for use with Option -39 (RR90707).

SUBMITTAL DATA

APPROVAL STAMP

JOB NAME	
TYPE	
WATTAGE	VOLTAGE
CATALOG NUMBER	

A ARE WARRANTIED FREE OF DEFECTS IN WORKMANSHIP OR MATERIAL FOR roof of purchase and detective fixed at the offices of manufacture within three years of original situations of the other warranties, expressed or implied. Saler does not warrant as to merchantability or fitness for on from the manufacturer will render the warranty youd. FOR THREE YEARS FROM DATE hipment. Liability of manufacturer is limited OF PURCHASE. INSTALLED TO N.E. C., INNORMAL USE. Manufacturer athis to the loregoing, and manufacturer shall not be liable for any other damages, direct or indirect, su ement constitute a warranty or amend this specific warranty. Abnormal use, abuse of the indure, in