

Shallow Plenum Triple Tube Wall Washes

Features

Lamp

- Designed for: 1 horizontal Triple Tube 42 watt: RR80754. 2 horizontal Triple Tube 42 watt: RR80755.
- 4 pin GX24q-4 base.
- See Option -43 for lower wattage.

- Regulating electronic high power fac thermally protected, encased
- Cold weather. -18%
- Built-in RIF #
- Single circui wiring for RR
- 120 volt standare
- See Option availabili

able as Optio

neflector Assembly

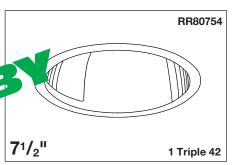
- Etched and anodized outer reflect uniform wall washing.
- Self-flanged low irideso aluminum inner reflector
- Reflector assembly adjusts for pr washing. Optional double
- Optional SofTex Champa ctors available

- Acrylic enameled 100% al
- Rustproof: Exceed salt spray te
- ntilat

- bars supplied ally adjustable unive supplied (2)
- ation

- conductors (6 #1

standard fixture



61/4" Total Recessed Depth

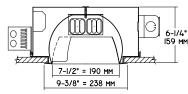


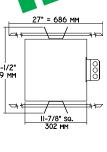
Performance at a Glance

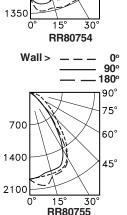
RR80754




RR80755

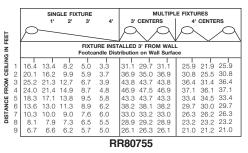








RR80754



THE KIRLIN COMPANY

3401 EAST JEFFERSON AVENUE • DETROIT, MICHIGAN 48207-4232 (313) 259-6400 • Fax: (313) 259-9409 OR (313) 259-3121 • www.light-link.com/kirlin

SECOND CENTURY SERIES TRIPLE TUBE COMPACT FLUORESCENT LIGHTING MAXIMUM WATTAGE

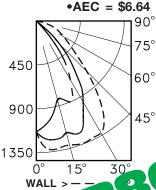
1 Triple 42 **2 Triple 42** **CATALOG NUMBERS**

RR80754 RR80755

Detailed Photometry - Installed Fixture

FROM I.T.L. (BOULDER, CO) RR80754: TEST NUMBER 47219 RR80755: TEST NUMBER 47220

RR80754 *LER = 36.1•AEC = \$6.64



CANDLEPOWER DISTRIBUTION

0.0 90.0 180.0 270.0 0 1151 1151 1151 1151 5 1305 1231 1054 1197 15 1322 1189 850 1118	
5 1305 1231 1054 1197	
25 1334 1077 894 939 35 1187 808 514 585 45 707 337 52 33 55 354 90 1 21 13 665 215 2 2 2 2 2 9 0 0 0	A

COEFFICIENTS OF UTILIZATION

RF	20						
RC	80					50	
RW	70	50	30	10	50	30	10
1	67	65	63	62	61	60	59
2	63	59	56	54	56	54	52
3	59	54	F	47	51	48	46
4	55	15		42	47	44	41
5		P 45		38	43	40	37
	2	-2	37	34	40	36	34
	45	38	34	31	37	33	31
8	42	36	31	28	35	31	28
	40	33	29	26	32	28	26
6	38	31	27	24	30	26	24

ACCURATE WHEN LUMINAIRES WITH SYMMETRIC YED AND WHEN THE LUMINIARES ARE LOCATED SYMMETRICALLY
VITS HAVE SPECIAL ACTERISTICS AND THEREFORE THESE

RR80755



	0.0		-00	1 .0	180.0
	10/10	7 1863	1877 186	187 193	1006
25	1840	70	1644 1221	1745	1886
00 48	344 437	755	43	71 84 47	412 72 60
05	41	122 33	15 0	47	
90	0		0		0

FFICIEN ZATION

BE				2	0		
	80					50	
TVV	70	50	30	10	50	30	10
	55	53	52	50	50	49	48
Λ $^{-1}$	D 1	48	46	44	46	44	42
3	48	44	41	38	42	39	37
4	45	40		34	38	36	
4 5	1	3		31	35	3	
16		1	30	28		Ĺ	21
	3,	31	200	1	\ '	27	25
3	35		4	23	28	25	-
9	~?	F	23	21	26	160	
1 (_5	22	7	A	021	19
			_	_			

Options

- All white inner reflector, self-fla
- White reflector trim, self-
- Trim extender. 1" to co

EFFICIENCY = 49.2%

- -39 Installe ning balla type required. Also -WD. Indoor use.
- -43 Lower wattage triple Labe: Specify 1-32, 1-26 or 1-18 (RR80754); 2-32, 2-26 or 2-18
- Gasket above reflector flange. Stops dust streaks on ceiling.
- 277 volt 60 Hz. ballast instead.
- SofTex Clear softly etched self-flanged inner

- self-flanged smudges. (CP x .87)
- icy "Ni-Cad" battery pack
- eared in housing. Controls one lamp. witch and light unobtrusively located inside reflector. For indoor use,
- Extension collar for up to 2" thick ceilings.
- Fixture RR80755 wired for two circuits. Also see Option -FD.
- SofTex Champagne Gold softly etched self-flanged inner reflector. Resists smudges. (CP x .90)
- SofTex Wheat softly etched self-flanged inner reflector, Resists smudges, (CP x .87)
- Specular Pewter or Umber or other specified custom color self-flanged inner

- reflector. Consult factory.
- Other voltage ballast. Consult factory.
- 347 volt 60 Hz. ballast instead. Consult factory for dimming.
- Special modification. Consult factory.
- -DW Double wall wash. 180° opposite.
- Double Fused primary (RR80755 only). Replaceable. Use with -84.
- Fused primary. Replaceable. Aids servicing.
- With 4-pin electronic Triple Tube amalgam lamp. 82 CRI and 10,000 hour life. 3500°K or consult factory for 2700°K, 3000°K, 4100°K. Specify wattage and color temperature.
- -WD Wall Dimmer for use with Option -39. Consult factory for use with 18 watt.

SUBMITTAL DATA

APPROVAL STAMP

JOB NAME	
TYPE	
WATTAGE	VOLTAGE
CATALOG NUMBER	

IMITED WARRANTY: CATALOGED KIRLIN FIXTURES ARE WARRANTIED FREE OF DEFECTS IN WORKMANSHIP OR MATERIAL FOR THREE YEARS FROM DATE OF PURCHASE, re, purchase price on presentation of proof of purchase and selective fixture at the offices of manufacturer with in three years of original shipment. Lability of manufacturer is limited to the foregoing, and manufacturer shall not be in INSTALLED TON.E.C. , IN NORMAL USE. Manufacturer at his direct or indirect, sustained or suffered by p

LER = Luminaire Efficacy Rating
LER = Luminaire Effic. x Total Lamp Lumens

x Ballast Factor

(based on 3000