Type IC Alzak® 100 Watt Downlights

Features

Lamp / Socket

- · Designed for:
 - RR20441: Vertical 100 watt (max.) A-17 inside frosted incandescent lamp (by others).
 - RR20642: Vertical 100 watt (max.) A-19 inside frosted incandescent lamp (by others).
- Dimmable (controls by others).
- Glazed porcelain medium base socket.

Reflector

- Self-flanged compound curved specular Alzak aluminum.
- Ten optional self-flanged colors and finishes available. See Options.

Housing

- Acrylic enameled 100% aluminum.
- Rustproof: Exceeds 1000 hour ASTM 5% salt spray test.
- Cool: Dissipates heat across entire surface area.
- Entire luminaire visible and serviceable from below through removable reflector.
- Built-in plaster frame. Also see Option -79.

Outlet Box

- Prewired 14GA (NEC) galvanized steel. UL listed. With removable insulated cover.
- 1/2" and 3/4" knockouts.

Installation

- 27" galvanized hanger bars supplied (2)
- Fully adjustable universal galvanized mounting brackets supplied (2). Accepts 3/4" of 1-1/4" lathers channel or 1/2" T.S. conduit.
- Recesses indoor or outdoor in covered

UL, C-UL (Canada) Listings

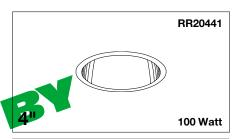
- Wet, damp or dry locations, covered ceilings.
- Through branch circuit conductors (6 #12 AWG 90°C).
- Type IC approved for direct contact with insulation

Three Year Limited Warrant

Complete standard fixture.

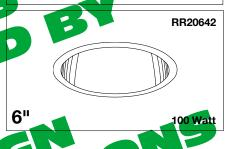
Thermal Protection (Per Current NEC

provides automatic cut-off if rated wattage is exceeded.

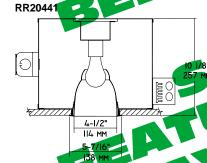


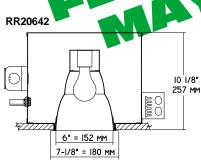
Inconspicuous Apertures Attractive Low Brightness Versatile S/MH of 1.0 - 1.1

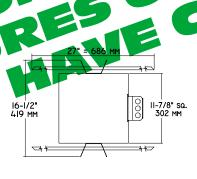
10 Optional Reflector Finishes




Performance at a Glance



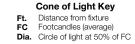


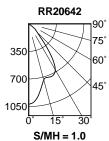


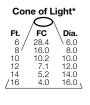




S/MH = 1.1







* Dia. (in ft.) shown is where FC value is half the FC at nadir.

THE KIRLIN COMPANY

3401 EAST JEFFERSON AVENUE • DETROIT, MICHIGAN 48207-4232 (313) 259-6400 • Fax: (313) 259-9409 or (313) 259-3121 • www.kirlinlighting.com

NEW MILLENNIUM
TUNGSTEN HALOGEN and
INCANDESCENT LIGHTING

LAMP **A-17**

A-19

MAXIMUM WATTAGE

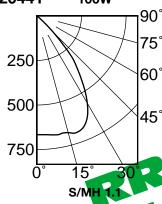
100 100 CATALOG NUMBERS

RR20441 RR20642

Detailed Photometry - Installed Fixture

FROM I.T.L. (BOULDER, CO) RR20441: TEST NUMBER 47085 RR20642: TEST NUMBER 47289

RR20441 100W



EFFICIENCY

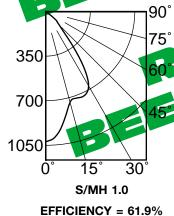
CANDLEPOWER DISTRIBUTION

	0.0	22.5	45.0	67.5	90.0
0	666	666	666	666	666
5	669	669	669	669	669
15	678	678	678	678	678
25	654	654	654	654	654
35	436	436	436	436	436
45	128	128	128	128	128
55	2,	2	2	2	2
	1	7	_1	1	1
X	O	0	O	0	0
85	0	0	0	0	<u></u>
90	0	0	0	0	0
					4

COEFFICIENTS OF UTILIZATION

RF	20						
RC	80					50	
RW	70	50	30	10	50	30	10
T -	61	59	58	56	56	55	54
	57	55	52	50	52	50	49
3	54	51	48	45	48	46	44
4	_51 [\]	47	44	41	45	42	40
7	48	43	40	37	42	39	37
	45	40	37	34	39	36	34
7	43	37	34	32	36	33	31
8	40	35	31	29	34	31	29
9	38	33	29	27	32	29	27
0	36	31	27	25	30	27	25

RR20642



	0.0	22.5	45.0	67.5	90.0
0	1022	1022	1022	7022	1022
5	975	975	975	975	975
15	738	738	738	738	738
5	725	725	725	725	725
	501	501	501	501	501
45	151	151	151	151	151
55	3	3	3	3	3
65	1	1	1	_ 1	1
75	0	0	0	0	0
85	0	0	0	0	0
90	0	0,	0	0	0
_			_		

OF UTILIZATION

	_						
	20						
RC		8	30			50	
P'	1	0	30	10	50	30	10
	70	68	67	65	64	63	62
2	66	63	60	58	60	58	56
3	62	58	55	52	5 6	53	51
.4	59	54	50	47	52	49	46
5	56	50	46	_43	48	45_	42
	52	46	42	3 9	45	42	46 42 39
	49	43 40	39	36	42	38	36
0	47	40	36	33	39	36	33
10	44	38	34	31	39 37	36 33	31 29
	42	38 35	31	29	35	31	29

hampagne Gold: CP x .84

ofTex Wheat: CP x .80 Pewter Alzak: CP x .85

-93 -OG Black OptiGroove: CP x .75

Options

- Champagne Gold specular Al flanged reflector. (CP x .93)
- White flange (only) on self-flanged reflector. -31
- -32 Trim extender. Broadens trim flange O.D. by 1" to cover larger ceiling opening.
- -45 Gasket above reflector flange. Stops dust streaks on ceiling.
- -63 Dune specular Alzak self-flanged reflector. (CP x .90)

- Wheat specular Alzak self-flanged reflector. (CP x .88)
- SofTex Clear softly etched self-flanged reflector. Resists smudges. (CP x .90)
- SofTex Dune softly etched self-flanged reflector. Resists smudges. (CP x .81)
- Extension collar for up to 2" thick ceilings.
- Sloped ceiling adapter for RR20642 only. Specify slope in 5° increments up to 30°.
- SofTex Champagne Gold softly etched selfflanged reflector. Resists smudges. (CP x .84)
- SofTex Wheat softly etched self-flanged

- reflector. Resists smudges. (CP x .80) -93 Pewter specular Alzak self-flanged reflector.
- (CP x .85) Specular or SofTex custom color/finish reflector, self-flanged. Consult factory.
- Special modification. Consult factory.
- OptiGroove black seamless tapered aluminum reflector for RR20642 only. White trim, self-flanged. (CP x .75)

SUBMITTAL DATA

APPROVAL STAMP

JOB NAME	
TYPE	
WATTAGE	VOLTAGE
CATALOG NUMBER	

IMITED WARRANTY: CATAL OGED KIRLIN EXTURES ARE WARRANTIED FREE OF DEFECTS IN WORKM. The purchase price or presentation of proof of purchase and defective fixure at the offices ofmantiacture with in they years of original to the buyer in place of allother warranty exist, expressed or implied. Seller does not warrant as to merchantability or fitness for a particular from the manufacture will ender the warranty old.

YEARSFROM DATE OF PURCHASE, INSTALLED TO N.E.C., the foregoing, and manufacturer shall not be liable for any other damages, the foregoing, and manufacturer shall not be liable for any other damages, tranty or amend this specific warranty, Abnormal use, abuse of the fixture, in tranty or amend this specific warranty. Abnormal use,

., IN NORMAL USE. Manufacturer at his option direct or indirect, sustained or suffered by purchas mproper installation, or repair, or modification of the