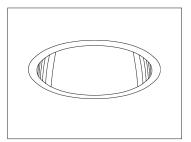


CATALOG #		
JOB NAME	WATTAGE	VOLTAGE

7" 1 T4Q 250 WATT MAXIMUM

RR00729

MRI Non-Ferrous Crystal Clear Illumination with Higher Lumen Output



Features

Non-Magnetic Lamp/Socket

- Designed for:
 - 250 watt clear vertical T4Q tungsten halogen (by others). DCB base. 100 CRI. Rated 2000 hour life.
- Dimmable (controls by others).
- For operation on D.C. circuits.
- · Silicone leads.

Reflector

- Self-flanged SofTex[™] softly etched Alzak® aluminum reflector. Resists smudges, fingerprints, and dust.
- ShatterGuard[™] tempered prismatic C#73 flat lens below lamp.
- Optional self-flanged colors and finishes available. See Options.

Housing

- Acrylic enameled 100% aluminum.
- Rustproof: Exceeds 1000 hour ASTM 5% saltspray test.

- Cool: Dissipates heat across entire surface area.
- Entire luminaire visible and serviceable from below through removable reflector.
- Built-in plaster frame. Also see Option -79.

Outlet Box

- · Prewired. 100% aluminum. UL listed.
- Accessible. 1/2" and 3/4" knockouts.

Installation

- · Lightweight. Recesses in any ceiling type.
- 27" aluminum hanger bars supplied (2).
- Fully adjustable universal non-magnetic mounting brackets supplied (2).

UL, C-UL (Canada) Listings

- Wet, damp or dry locations, covered ceilings.
- Through-branch circuit conductors (up to 6 #12). Supply wire rating: 90°C.

Three Year Limited Warranty

Complete standard fixture.

Thermal Protection (Per Current NEC)

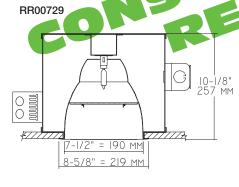
• Thermar protector included which provides automatic cut-off if rated temperature is exceeded. (Insulation related)

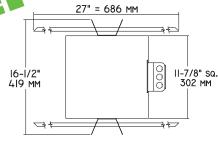
Recessed Round
Open Appearance
MRI

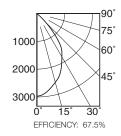



NOT RESTRICTED TO END-OF-RUN USE

Performance at a Glance









Ceiling Cut-out 8"

* Dia. (in ft.) shown is where FC value is half the FC at nadir. Cone of Light Key

Ft. Distance from fixture
FC Footcandles at nadir (0°)
Dia. Circle of light at 50% of FC

THE KIRLIN COMPANY

3401 EAST JEFFERSON AVENUE • DETROIT, MICHIGAN 48207-4232 (313) 259-6400 • Fax: (313) 259-9409 or (313) 259-3121 • www.kirlinlighting.com

HEALTHCARE FACILITY & PATIENT LIGHTING

MAXIMUM WATTAGE

1 T4Q 250

CATALOG NUMBER

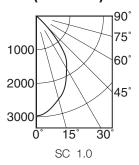
RR00729



Detailed Photometry - Installed Fixture

Photometry from I.T.L., Boulder, CO

RR00729 (250 Watt)



EFFICIENCY: 67.5%

CANDLEPOWER DISTRIBUTION								
	0.0	22.5	45.0	67.5	90.0			
0	2976	2976	2976	2976	2976			
5	2902	2902	2902	2902	2902			
15	2560	2560	2560	2560	2560			
25	2093	2093	2093	2093	2093			
35	1538	1538	1538	1538	1538			
45	457	457	457	457	457			
55	7	7	7	7	7			
65	3	3	3	3	3			
75	0	0	0	0	0			
85	0	0	0	0	0			
90	0	0	0	0	0			

COEFFICIENTS OF UTILIZATION									
RF	20								
RC	80				50				
RW	70	50	30	10	50	30	10		
1	76	74	73	71	70	69	68		
2	72	69	66	64	66	63	62		
3	68	64	60	57	61	58	56		
4	65	59	55	52	57	54	51		
5	61	55	51	48	53	50	47		
6	58	51	47	44	50	46	43		
7	54	48	43	40	46	43	40		
8	51	45	40	37	43	40	37		
9	49	42	37	35	41	37	34		
10	46	39	35	32	38	35	32		

ITL TEST #47084



Options

- -31 White flange (only) on self-flanged reflector.
- -32 Trim extender. Broadens trim flange O.D. by 1" to cover larger ceiling opening.
- -33 Decorative Glow Ring suspended trim assembly. See page 5, Kirlin Renaissance
- Series CF (Bulletin 05FL) Catalog. Consult factory.
- -45 Gasket above reflector flange. (Minimizes dust streaks on ceiling.)
- -62 Clear specular Alzak® self-flanged reflector.
- -79 Extension collar for up to 2" thick ceiling.
- .94 SofTex or specular custom color / finish self-flanged reflector. Consult factory.
- -99 Special modification. Consult factory.
- -LP With 250 watt T4Q clear lamp
- -TC Teflon coated safety lens. Consult factory.

SUBMITTAL DATA

APPROVAL STAMP

JOB NAME

TYPE

WATTAGE VOLTAGE

CATALOG NUMBER