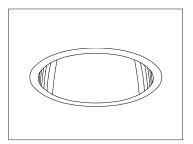


CATALO	#	TYPE
JOB NAM	E WATTAGE	VOLTAGE

6" A21 150 WATT MAXIMUM RR00627

Versatile 6" Aperture Incandescent Illumination for MRI Non-Ferrous Use



Features

Non-Magnetic Lamp/Socket

- Designed for: 150 watt (max.) frosted A21 (by others). Horizontal.
- Dimmable (controls by others).
- For operation on D.C. circuits.
- Glazed porcelain medium base socket. Nickel plated brass screw shell. Silicone leads

Reflector

- Self-flanged SofTex[™] softly aluminum reflector. Res fingerprints, and dust.
- Optional self-flanged colc

- O hour ASTM 5% salt
- pates heat across entire surfaçe area

- Entire luminaire visible and serviceable below through removable reflector
- Built-in plaster frame. Also

Outlet Box

- Accessi

- ars supplied (2).
- ersal non-magnetic mountin

L, C-UL (Canada) Listings

- et, damp or dry locations, cox
- Through-branch circuit con Supply wire rating:

Three Year Limited Warrant

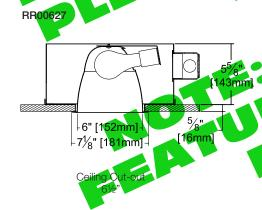
Complete stance


Complete standard fixture. Thermal Protection (Per Current NEC)

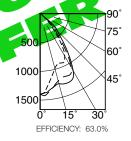
- Thermal protector included omatic cut-off if rated temperatu


Recessed Round Open Shallow Plenum **MRI**

Performance









Dia. (in ft.) shown is where FC value is half the FC at nadir.

Cone of Light Key

Distance from fixture Footcandles at nadir (0°) Circle of light at 50% of FC

THE KIRLIN COMPANY

3401 EAST JEFFERSON AVENUE • DETROIT, MICHIGAN 48207-4232 (313) 259-6400 • Fax: (313) 259-9409 or (313) 259-3121 • www.kirlinlighting.com

HEALTHCARE FACILITY & PATIENT LIGHTING

MAXIMUM WATTAGE

1 A21 150

CATALOG NUMBER

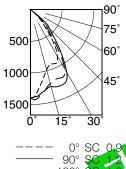
RR00627



Detailed Photometry - Installed Fixture

Photometry from I.T.L., Boulder, CO

RR00627 (150 Watt)



 $--180^{\circ} \text{ SC } 1.2$

С	CANDLEPOWER DISTRIBUTION							
	0.0		45.0 90.0		180.0			
0	1399	1399	1399	1399	1399			
5	1295	1316	1369	13 86	1397			
15	982	1112	1259	1334	1210			
25	940	1121	1280	1254	1182			
35	632	785	855	850	759			
45	214	363	423	414	322			
	3	3	4	4	3			
05	0	0	0	9	0			
75	0	0	0	0	0			
85	Q	0	0	0	0			
90	0	0	0	0	0			

OF UTILIZATION									
RF 20									
RC	80 50								
RW	70				50	30	10		
-	71	69	68	66	65	64	63		
	67	64	61	59	61	59	57		
3	63	59	55	53	56	54	51		
4	60	54	51	48	52	49	47		
5	56	50	46	43	48	45	43		
6	53	47	42	39	45	42	39		
7	50	43	39	36	42	38	36		
8	47	40	36	33	39	36	33		
9	44	38	33	31	37	33	30		
	42	35	31	28	34	31	28		

TEST #47529

Options

- -31 White flange (only) on self-flanged reflector
- -32 Trim extender. Broadens trim flange O.I.

 1" to cover larger ceiling opening.
- -33 Decorative Glow Ring suspended trim assembly. See page 5, Kirlin Renaissance
- Series CF (Bulletin 05FL) Catalog. Cons
- 45 Gasket above reflector flange (Minimizes
- 62 Clear specular Alzak® self-flanged reflector.
- -79 Extension collar for up to 2" thick ceiling.
 - 4 SofTex or specular custom color / finish self-flanged reflector. Consult factory.
- -99 Special modification. Consult factory.

SUBMITTAL DATA

APPROVAL STAMP

JOB NAME

TYPE

WATTAGE VOLTAGE

CATALOG NUMBER