

CATALOG #		TYPE
JOB NAME	WATTAGE	VOLTAGE

6" A21 150 WATT MAXIMUM RR00626

# Versatile 6" Aperture Incandescent

## Illumination for MRI Non-Ferrous Use

#### **Features**

#### Non-Magnetic Lamp/Socket

- · Designed for: 150 watt (max.) frosted A21 (by others). Vertical.
- · Dimmable (controls by others).
- For operation on D.C. circuits.
- · Glazed porcelain medium base socket. Nickel plated brass screw shell. Silicone leads.

- Self-flanged SofTex<sup>™</sup> softly etched Alzak® aluminum reflector. Resists smudges, fingerprints, and dust.
- · Optional self-flanged colors and finishes available. See Options.

#### Housing

- Acrylic enameled 100% aluminum.
- · Rustproof: Exceeds 1000 hour ASTM 5% salt spray test.
- · Cool: Dissipates heat across entire surface

- Entire luminaire visible and serviceable below through removable reflector
- Built-in plaster frame. Also see Option **Outlet Box**

#### Prewired. 100% aluminum

Accessible. 1/2" and 3/4" know

#### Installation

- Lightweight. Recesses in any ceiling type
- 27" aluminum han ars supplied (2)
- Fully adjustable universal nonmounting brackets supplied (2)

#### UL, C-UL (Canada) Listings

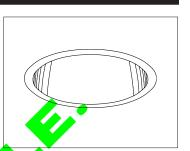
- Wet, damp or dry locations, covered ceilings.
- irough-branch circuit co<mark>nd</mark>uctors (up to 6 upply wire rating: 90°C.

#### Three Year Limited Warranty

omplete ( andard fixture.

#### Thermal Protection (Per Current NEC)

Thermal protector included which provide automatic cut-off if rated temperature is eded. (Insulation related)

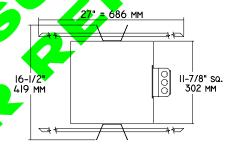


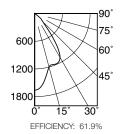
Recessed Round Open

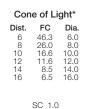
#### END-OF-RUN USE

### Performance at a Glance









Dia. (in ft.) shown is where FC value is half the FC at nadir.

Cone of Light Key

Distance from fixture Footcandles at nadir (0°) Circle of light at 50% of FC

## THE KIRLIN COMPANY

3401 EAST JEFFERSON AVENUE • DETROIT, MICHIGAN 48207-4232 (313) 259-6400 • Fax: (313) 259-9409 or (313) 259-3121 • www.kirlinlighting.com

**HEALTHCARE FACILITY** & PATIENT LIGHTING

MAXIMUM WATTAGE

1 A21 150

CATALOG NUMBER

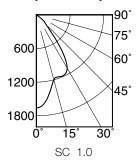
RR00626



### **Detailed Photometry - Installed Fixture**

Photometry from I.T.L., Boulder, CO

#### RR00626 (150 Watt)



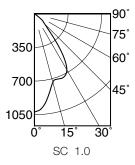
EFFICIENCY: 61.9%

CANDLEPOWER DISTRIBUTION								
	0.0	22.5 45.0		67.5	90.0			
0	1665	1665	1665	1665	1665			
5	1588	1588	1588	1588	1588			
15	1201	1201	1201	1201	1201			
25	1180	1180	1180	1180	1180			
35	816	816	816	816	816			
45	246	246	246	246	246			
55	5	5	5	5	5			
65	1	1	1	1	1			
75	0	0	0	0	0			
85	0	0	0	0	0			
90	0	0	0	0	0			

COEFFICIENTS OF UTILIZATION										
RF		20								
RC		8	0		50					
RW	70	50	30	10	50	30	10			
1	70	68	67	65	64	63	62			
2	66	63	60	58	60	58	56			
3	62	58	55	52	56	53	51			
4	59	54	50	47	52	49	46			
5	56	50	46	43	48	<b>^4</b> 5	42			
6	52	46	42	39	45	42	39			
7	49	43	39	36	42	-38	36			
8	47	40	36	33	39	<b>3</b> 6	33			
9	44	38	34	31	37	33	31			
10	42	35	31	29	<b>3</b> 5	31	29			

JTL TEST #4696

#### RR00626 (100 Watt)



EFFICIENCY: 61.9%

C	CANDLEPOWER DISTRIBUTION								
	0.0	22.5	45.0	67. <mark>5</mark>	90.0				
0	1022	1022	1022	1022	1022				
5	975	975	975	<b>9</b> 75	975				
15	738	73 <mark>8</mark>	738	738	738				
25	725	72 <mark>5</mark>	<b>725</b>	72 <mark>5</mark>	725				
35	501	501	501	501	501				
45	151	151	151	151	151				
55	3	3	3	3	3				
65	1	1		1	1				
75	0	0	0	0	Q				
85	0	0	0	0	0				
90	0	0	0	0	0				

C	COEFFICIENTS OF UTILIZATION									
RF				2	Ó					
RC		8	0			50				
₽W	70	_50	30	10	50	30	10			
1	70	68	67	65	64	63	62			
2	66	63	60	58	60	58	56			
3	62	<b>5</b> 8	55	52	56	53	51			
4	59	54	50	47	52	49	46			
5	56	50	46	43	48	45	42			
6	52	46	42	<b>3</b> 9	45	42	39			
7	49	43	39	36	42	38	36			
8	47	40	36	33	39	36	33			
9	44	38	34	31	37	33	31			
10	42	35	31	29	35	31	29			

ITL TEST #47289

## **Options**

- -31 White flange (only) on self-flanged reflector
- -32 Trim extender. Broadens trim flange O.D. by 1" to cover larger ceiling opening.
- 1" to cover larger ceiling opening.
  Gasket above reflector flange. (Minimizes dust streaks op deiling.)
- -62 Clear specular Alzak® self-flanged reflector.
- 79 Extension collar for up to 2" thick ceiling.
- -94 SofTex or specular custom color / finish selfflanged reflector. Consult factory.
- -99 Special modification. Consult factory.
- -SG ShatterGuard™ tempered clear glass shield beneath lamp.

SUBMITTAL DATA

APPROVAL STAMP

JOB NAME

TYPE

WATTAGE VOLTAGE

CATALOG NUMBER

YARS FROM DATE OF PURCHASE, INSTALLED TO N.E.C., IN NORMAL USE, Man, and manufacture shall not be liable for any other damaglas, died or indirect, sustained or saffeed by puror and manufacture shall not be liable for any other damaglas, died or indirect, sustained or saffeed by puror saff whomas dues abuse of the fature, improper installation, or reper, or modification of the fature whomas ranks.