

CATALOG # TYPE JOB NAME WATTAGE VOLTAGE

Lighting for Patient Spaces

Louvered 7" x 10" Nightlight • LED

Type IC • Optional LED Filter Colors

Specifications

- White module (colored filters optional)
- 3500°K standard
- 5.5 system watts energy efficient, uniform, cool
- 35 lumens typical

LED Power Supply/Driver

- Max 13 volt DC and 4 watt fixed output; electronically stabilized
- Minimum operating temperature -4°F (-20°C)
- 120-277 volt standard: load insensitive

Lens

Diffuse acrylic lens behind louver

Faceplate (Gasketed)

- Beveled and gasketed cast aluminum frame pulls tight to wall
- Die-formed and louvered aluminum door bolts tightly to frame with two flush mounted

- Gasketing between door and frame
- White finish standard; optional colors
- Optional (white only) antimicrobial Kirlin BioGard™ finish; see Option-BG
- Optional lens instead of louver available with all colors; see Option -17
- Tamper resistant available; see Option -26
- Optional hospital grade duplex receptacle, GFCI and push button on-off switch available; rated 120V only; must add Option -120

- Housing: Shallow 3" Depth
 Cool; acrylic enameled aluminum; Rustproof: Exceeds 1000 hour ASTM 5% salt spray test
- Dissipates heat across entire surface area
- Serviceable through removable door assembly

Installation

Recesses in wall indoor or outdoor. covered locations

MNT-07912



Mounting holes on housing ends

UL, C-UL (Canada) Listings

- Damp or dry locations See Option -WL for wet locations
- Type IC; approved for direct contact with

FIVE YEAR Limited Warranty

Complete standard fixture

Options and Ordering Configuration

(Example: MNT-07912-BL-37-26)

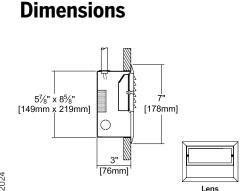


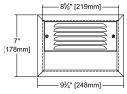




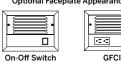


Required	Optional Control of the Control of t				
Model	Voltage/Battery Pack	Filter Colors	Lens and Trim	Faceplate Finishes	Other Options
MNT-07912					
	(Blank): Universal 120-277 V	(Blank): None	(Blank): None	(Blank): Standard white finish	(Blank): None
	-97: Other voltage input; consult factory -120: 120V (50-60Hz) input; required for Options -34, -GF or -HD -EI: Remote emergency inverter for 100% of rated lumens; Run time: 90+ minutes; 120 or 277V, 60Hz input only; specify voltage -HW: Higher light output; approximately doubles light output and system watts	-BL: Blue filter -GE: Green filter -OR: Orange filter -RA: Red/Amber filter -YE: Yellow filter -CF: Custom color filter (Rosco); specify	-17: 220" polycarbonate and white acrylic behind diffusion layer, with door instead of louvers; not available with Option -PC -34 With hospital grade push button on-off switch; indoor use; rated 120V only; must add Option -120; not available with Option -PC or -WL -GF: With hospital grade duplex GFCI installed; indoor use; rated 120V only; must add Option -120; not available with Option -PC or -WL -HD: With hospital grade duplex receptacle installed; indoor use; rated 120V only; must add Option -120; not available with Option -PC or -WL	-35: Silver (natural aluminum) acrylic enamel -37: Dark bronze acrylic enamel -38: Black acrylic enamel -BG: BioGard™ anti-microbial white -BKBG: BioGard™ anti-microbial black -94: Custom color; consult factory -94BG: BioGard™ anti-microbial custom color finish	-26: Faceplate secured to housing with two center pin tamperproof screws; tamperproof tool included -99: Special modification; consult factory -PC: Photocell; nightlight will illuminate when room is dark; not available with Option -17 lens or switch and receptacle options WL: UL Wet Location listed; not available with switch or receptacle options





Standard View Optional Faceplate Appearances



Option -34





-RA



-BL

LED Filter Colors





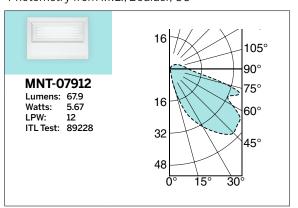
-CF

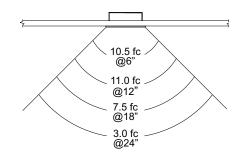
Option -GF

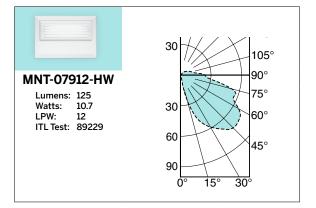
Option -17

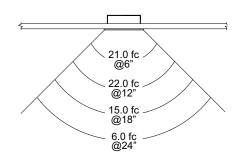
Performance

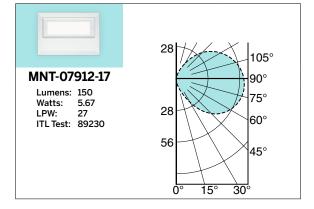
Footcandle Performance On the Floor - Top View Photometry from I.T.L., Boulder, CO

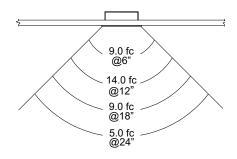


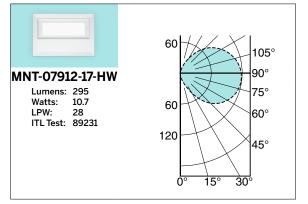


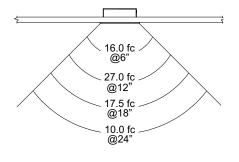












Also available in thru-the-wall version, see MNT-07914