

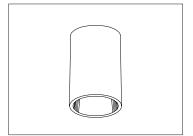
| CATALOG # | | TYPE | |
|-----------|---------|---------|--|
| JOB NAME | WATTAGE | VOLTAGE | |

9" T2.5 350 WATT MAXIMUM 1

ISR-09053

High Efficiency HIR™ Open

Appearance Downlight Cylinder



Specifications

Lamp

- Designed for horizontal double-ended RSC HIR™ tungsten halogen lamp (by others): 350W (T2.5) maximum. Rated 2000 hours, 10.000 initial lumens.
- · Dimmable (controls by others).

- Horizontal. Double ended RSC R7s base.
- · Porcelain body. Silicone leads.

Reflectors

- Upper: Ellipsoidal specular Alzak® aluminum.
- · Lower: Low brightness parabolic specular Alzak aluminum, self-flanged.
- · Optional reflector finishes and color

- Tempered C#73 upper refl

Aluminum Housing

- Seamless white acrylic enameled. Rustproof: Exceeds 1000 hour ASTM 5% salt spray test.
- · No visible cylinder hardware.
- Lightweight: Minimizes ceiling load.
- Cool operation: Extends component life.

Installation

- Center point mounting for snug fit to ceiling. Mounting hardware included.
- 2" collar for surface J-box mount
- Pendant or wall bracket mount av Options -PM, -WE
- eas, add

UL, C-UL (Canada) Listings

- p or dry locations.
- O minimum supply wire

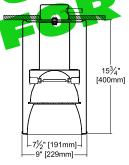
Three Year Limited Warr

Surface Round Open

oppearance Dual Reflector

Performance at a Gland

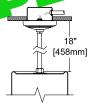
ISR-0905



Cone of Light Key

Distance from fixture Footcandles at nadir (0° Circle of light at 50% of FC

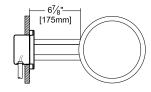
Dia. (in ft.) shown is where FC value is half the FC at nadir.



Representative Views:

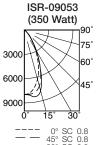
(Above) With optional pendant mount (Option -PM)

(Below) With optional wall





Exceptional Energy Efficiency



EFFICIENCY: 64.3% ITL TEST #58754

Cone of Light*

| Dist. | FC | Dia |
|-------|-------|------|
| 6 | 221.2 | 5.0 |
| 8 | 124.4 | 6.6 |
| 10 | 79.6 | 8.3 |
| 12 | 55.3 | 10.0 |
| 14 | 40.6 | 11.6 |
| 16 | 31.1 | 13.3 |

THE KIRLIN COMPANY

3401 EAST JEFFERSON AVENUE • DETROIT, MICHIGAN 48207-4232 (313) 259-6400 • Fax: (313) 259-9409 or (313) 259-3121 • www.kirlinlighting.com

TUNGSTEN HALOGEN & INCANDESCENT LIGHTING MAXIMUM WATTAGE

350

CATALOG NUMBER

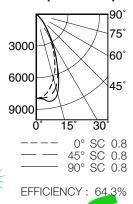
ISR-09053



Detailed Photometry - Installed Fixture

Photometry from I.T.L., Boulder, CO

ISR-09053 (350 Watt)



| | CANDLEPOWER DISTRIBUTION | | | | | | |
|----|--------------------------|------|------|------|------|--|--|
| | 0.0 | 22.5 | 45.0 | 67.5 | 90.0 | | |
| 0 | 7963 | 7963 | 7963 | 7963 | 7963 | | |
| 5 | 7769 | 7835 | 7946 | 8059 | 8085 | | |
| 15 | 6286 | 6550 | 7166 | 7650 | 7763 | | |
| 25 | 3857 | 3982 | 4402 | 4668 | 4384 | | |
| 35 | 1722 | 1722 | 1784 | 1853 | 1884 | | |
| 45 | 724 | 712 | 681 | 633 | 588 | | |
| 55 | 62 | 58 | 51 | 46 | 41 | | |
| 65 | 3 | 3 | 3 | 3 | 3 | | |
| 75 | 2 | 1 | 1 | 1 | 2 | | |
| 85 | | -0 | 0 | 0 | 0 | | |
| 90 | 0 | 0 | 0 | 0 | 0 | | |
| | | | | | | | |

| COEFFICIENTS OF UTILIZATION | | | | | | | |
|-----------------------------|----|-------------|----|----|----|-----|----|
| RF | 20 | | | | | | |
| RC | 80 | | | 50 | | | |
| RW | 70 | 50 | 30 | 10 | 50 | 30 | 10 |
| 1 | 73 | 71 | 70 | 68 | 67 | 66 | 65 |
| 2 | 70 | 66 | 64 | 62 | 63 | 61 | 60 |
| 3 | 66 | 62 | 59 | 56 | 59 | 57 | 55 |
| 4 | 63 | 1 58 | 55 | 52 | 56 | 53 | 51 |
| 5 | 60 | 54 | 51 | 48 | 53 | 50 | 47 |
| 6 | 57 | 51 | 47 | 45 | 50 | 47 | 44 |
| 7 | 54 | 48 | 44 | 42 | 47 | 44 | 41 |
| 8 | 52 | 46 | 42 | 39 | 44 | 41 | 39 |
| 9 | 49 | 43 | 39 | 37 | 42 | 39 | 37 |
| 10 | 47 | 41 | 37 | 35 | 40 | .37 | 35 |
| | | | | | | | |

TI TEST #58754

UNITED WARRANTY: CATALOGED KRLIN FIXTURES ARE WARRANTED FREE OF DEFECTS IN WORKMANSHIP OR MATERIAL FOR THREE YEARS FROM DATE OF PURCHASE, INSTALLED TO N.E.C., IN NORMAL USE. Manufactures aris to love to provide the purchase and delective fixer at the offices of manufacture within these years of origin sign of manufacture is limited to the foregoing and manufacture is lated to the bable to any fixer of manufacture is the purchase of manufacture is lated to the foregoing and manufacture is sall not be bable to any fixer of manufacture is the purchase of manufacture is manufacture is manufacture is manufacture in the purchase of manufacture in the purchase of manufacture is manufacture in the purchase of manufacture in the purchase of manufacture is manufacture in the purchase of manufacture is manufacture in the purchase of manufacture is manufacture in the purchase of manufacture in the purchase of manufacture is manufacture in the purchase of manufacture is manufacture in the purchase of manufacture in the purchase of manufacture is manufacture in the purchase of manufacture is manufacture in the purchase of manufacture in the purchase of manufacture is manufacture in the purchase of manufact

Options

Trims

- Champagne Gold specular Alzak lower cone. (CP x .95)
- -30 All white lower cone. (CP x .95)
- -63 Dune specular Alzak lower cone. (CP x .93)
- -69 Wheat specular Alzak lower cone. (CP x .92)
- -70 SofTex clear lower cone. (CP x .92)
- -71 SofTex Dune lower cone. (CP x .89)
- -72 Black specular Alzak lower cone. (CP x .77)
- -91 SofTex Wheat lower cone. (CP x .88)
- -93 Pewter specular Alzak lower cone. (CP x .88)
- -94 Custom color/finish. Specify. Consult factory.
- -OG OptiGroove black seamless tapered aluminum lower cone. White trim, self-flanged. (CP x .83)

Luminaire (Housing) Finishes

- -35 Natural aluminum acrylic enamel.
- -36 Gold acrylic enamel.
- -37 Dark Bronze acrylic enamel.
- -38 Black acrylic enamel.
- -94 Custom color/finish. Specify. Consult factory.

Mounting

- -54 Safety cable through pendant stem and 12" beyond. Use with -PM.
- -80 2" collar for mounting beneath surface outlet box. 1/2" T.S. KO's.
- -87 Custom pendant / wall bracket length. Specify. (Pendant length up to 4' or consult factory.) Use with Options -PM or -WB.

- 88 Swivel canopy for sloped ceilings up to 40°. Earthquake rated. Use with -PM.
- -89 Sealed top WeatherCap. Must add to Options-PM and -WB for wet label listing.
- -PM Pendant mount. 3/8" T.S. x 18" stem or see Option -87. Must add Option -89 for wet label listing. Also see -88.
- -QM QuickConnect mount for indoor (damp or dry) use only.
- -WB Wall bracket mount. Must add Option -89 for wet label listing.

Other

- -99 Special modification. Consult factory.
- -LP With lamp. Specify wattage.

SUBMITTAL DATA

APPROVAL STAMP

JOB NAME

TYPE

WATTAGE VOLTAGE

CATALOG NUMBER

REV APRIL 2011