

CATALOG # TYPE JOB NAME WATTAGE **VOLTAGE**

> 6" 100 WATT MAXIMUM A19

ISR-06141

Versatile Regressed Lens Cylinder

Specifications

Lamp / Socket

- · Designed for one vertical frosted incandescent lamp (by others): 100W maximum A19.
- Dimmable (controls by others).
- · Glazed porcelain medium base socket.

· Specular Alzak® aluminum.

Trim Assembly

- Tapered aluminum one piece black OptiGroove with white flange or all white smooth self-flanged trim (Option -40).
- Regressed tempered prismatic C#73 glass lens.
- · Optional lenses and trims available.

Aluminum Housing

Seamless white acrylic enameled. Rustpro Exceeds 1000 hour ASTM 5% salt sp

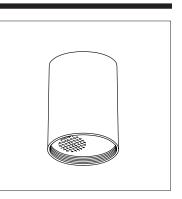
- No visible cylinder hardware.
- Lightweight: Minimizes ceiling load.
- · Cool operation: Extends component life.

Installation

- Center point mounting for snug fit to ceiling. Mounting hardware included.
- 2" collar for surface J-box mount (Option)
- Pendant or wall bracket mount available Options -PM, -WB).
- Indoor or outdoor for cove ceiling wet label in uncovered

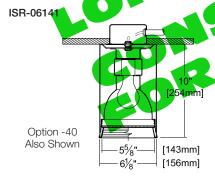
UL, C-UL (Canada) Listing:

Three Year Limited Warranty Complete standard fixture.



urface Round **Regressed** Lens

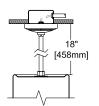
Performance at a Glance



Cone of Light Key Distance from fixture

Footcandles at nadir (0°) Circle of light at 50% of FC

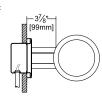
Dia. (in ft.) shown is where FC value is half the FC at nadir.

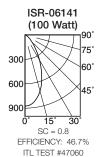


Representative Views: (Left) With optional pendant mount

(Right) With optional wall bracket (Option -WB)

(Option -PM)





Cone of Light*

Dist. 6 8 10 12	FC 24.3 13.7 8.8 6.1	Dia. 4.8 6.5 8.1 9.7
14 16	4.5 3.4	9.7 11.3 12.9

THE KIRLIN COMPANY

3401 EAST JEFFERSON AVENUE • DETROIT, MICHIGAN 48207-4232 (313) 259-6400 • Fax: (313) 259-9409 OR (313) 259-3121 • www.kirlinlighting.com

TUNGSTEN HALOGEN & INCANDESCENT LIGHTING MAXIMUM WATTAGE

CATALOG NUMBER

100

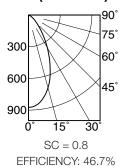
ISR-06141



Detailed Photometry - Installed Fixture

Photometry from I.T.L., Boulder, CO

ISR-06141 (100 Watt)



	CANDLEPOWER DISTRIBUTION								
	0.0	22.5	45.0	67.5	90.0				
0	875	875	875	875	875				
5	856	856	856	856	856				
15	713	713	713	713	713				
25	474	474	474	474	474				
35	253	253	253	253	253				
45	118	118	118	118	118				
55	52	52	52	52	52				
65	20	20	20	20	20				
75	3	3	3	3	3				
85	0	0	.01	0	0				
90	0	0	0	0	0				

COEFFICIENTS OF UTILIZATION								
RF	20							
RC	80				50			
RW	70	50	30	10	50	30	10	
1	53	51	50	49	48	47	47	
2	50	47	45	43	4 5	43	42	
3	47	43	41	39	42	40	38	
4	44	40	37	35	39	36	34	
5	42	37	34	32	36	33	32	
6	39	35	-32	29	34	31	29	
7	37	32	29	27	31	29	27	
8	35	30	27	25	30	27	25	
9	33	29	26	24	28	25	23	
10	32	27	24	22	26	24	22	

TL TEST #47060

UNITED WARRANTY: CATALOGED KRLIN FIXTURES ARE WARRANTED FREE OF DEFECTS IN WORKMANSHIP OR MATERIAL FOR THREE YEARS FROM DATE OF PURCHASE, INSTALLED TO N.E.C., IN NORMAL USE. Manufactures aris to love to provide the purchase and delective for the first of these or market are within these years of origin sign of manufacture is limited to the foregoing and manufacture is lated to the beate for any first of the delection of the del

Options

Lenses and Trims

- -18 Opal flat glass. Not enameled. Diffusing
- -20 White 1/2" cube eggcrate aluminum louver.
- -40 White grooveless flare trim. (CP x 1.10)
- -45 Gasket between housing and trim.
- -46 Gasket between trim and lens.
- -FR Fresnel tempered glass lens.

Luminaire (Housing) Finishes

- -35 Natural aluminum acrylic enamel.-36 Gold acrylic enamel.
- -37 Dark Bronze acrylic enamel.

- -38 Black acrylic enamel.
- -94 Custom color/finish. Specify. Consult factory.

Mounting

- -54 Safety cable through pendant stem and 12" beyond. Use with -PM.
- -80 2" collar for mounting beneath surface outlet box. 1/2" T.S. KO's.
- -87 Custom pendant / wall bracket length. Specify. (Pendant length up to 4' or consult factory.) Use with Options -PM or -WB.
- -88 Swivel canopy for sloped ceilings up to 40°. Earthquake rated. Use with -PM.
- 89 Sealed top WeatherCap. Must add to Options -PM and -WB for wet label listing.
- -PM Pendant mount. 3/8" T.S. x 18" stem or see Option -87. Must add Option -89 for wet label listing. Also see -88.
- -QM QuickConnect mount for indoor (damp or dry) use only.
- -WB Wall bracket mount. Must add Option -89 for wet label listing.

Other

-99 Special modification. Consult factory.

SUBMITTAL DATA

APPROVAL STAMP

JOB NAME

TYPE

WATTAGE VOLTAGE

CATALOG NUMBER

REV AUG 2008