

CATALOG # TYPE

JOB NAME WATTAGE VOLTAGE

4" 1 MR16 75 WATT MAXIMUM

IRS-04031

# Open Appearance Lensed Shower Downlight • Square • Low Voltage

## Specifications

## Lamp and Optional Filter Holder

- Designed for one 12 volt MR16 lamp (by others):
   75 watt maximum.
- For filter holder and up to 2 filters, see Options.

## Lampholder

- Heat resistant GX5.3 base porcelain socket.
- 300°C rated double wipe nickel plated contacts provide secure fit and optimal conductivity.
- Securely mounted within aluminum heat sink: protects lamp base, maintains secure fit.
- Insulated lead wires suitable for 250°C operation.

### Lamp Module

 All aluminum for maximum heat dissipation and cool operation of entire lamp-socket-trim module

## WhisperPack™ Encapsulated Transformer

 Exclusive WhisperPack™ isolates and envelops transformer with proprietary heat and sound absorbing material.

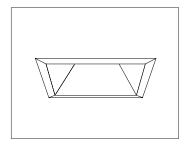
- Provides longer life and cooler, quieter operation. Easily accessible through ceiling aperture.
- Electronic dimmable stepdown (120V/12V) 90°C AC transformer. See Options for magnetic or toroidal versions and for 277 volt operation.

## **Electrically Isolated Trim**

- Specular, clear aluminum self-flanged, gasketed downlight square with tempered microprismatic lens on top. Optional lenses, SofTex finishes, colors and white flange versions available.
- Non-conductive vinyl coated trim spring clips minimize risk of electric shock.

## **Acrylic Enameled Aluminum Housing**

- Rustproof and corrosion resistant: Exceeds 1000 hour ASTM 5% salt spray test.
- Shallow depth fits restricted plenums.
- Cool operation: Extends life of all components.
- Entire luminaire easily serviced through aperture.
- Built-in plaster flange.
- For Air Tight or Top Access, see Options.



## **Outlet Box and Thermal Protection**

- UL listed J-box with insulated removable cover. Prewired 14GA (NEC) with ½" and ¾" knockouts.
- Thermal protector (per current NEC) provides automatic cut-off if rated temperature is exceeded.

## Installation

- Recesses indoor or outdoor in covered locations.
- Accommodates ceilings up to 11/4" thick.
- Hardware provided suitable for grid or wood joist ceilings with spacing from 14½" to 25½" with 5½" vertical adjustability.
- For adjustable version see IRS-04041.

## UL, C-UL (Canada) Listings

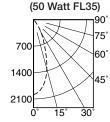
- Wet, damp or dry locations, covered ceilings.
- Through-branch conductors (6 #12 AWG 90°C).

## Three Year Limited Warranty

· Complete standard fixture.

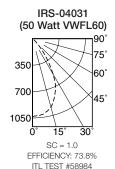
## Performance at a Glance

# IRS-04031 Air Tight $4^{5}_{8}$ " [143mm] $5^{7}_{8}$ " [149mm] Ceiling Cut-out $5^{7}$ Dia. $16^{1/2}$ " [419mm] $14^{1/4}$ " [362mm] (MIN.)



IRS-04031

SC = 0.6 EFFICIENCY: 76.4% ITL TEST #58978





For adjustable version see IRS-04041

## THE KIRLIN COMPANY

3401 EAST JEFFERSON AVENUE • DETROIT, MICHIGAN 48207-4232 (313) 259-6400 • Fax: (313) 259-9409 or (313) 259-3121 • www.kirlinlighting.com

MAXIMUM WATTAGE

CATALOG NUMBER



MARPANTY, CATAL OGED KIRLIN RYTUGATE ARE WARPANTIED REFERENCE OF DEFECTS IN WORKMANSHIP OR NATITRAL FOR THE REFERENCE AND OTHER DEPENDENCE OF THE REPORT OF THE PROPERTY OF TH

## **Detailed Photometry - Installed Fixture**

Photometry from I.T.L., Boulder, CO

- D: Distance (in feet) to floor or wall.
- Max. footcandles on surface within effective visual beam. (Visual beam is 50% of max. FC.)
- Effective visual beam length in feet.
- W: Effective visual beam width (in feet).

## FC on Horizontal Plane

Lamp Angle



## IRS-04031 (50 Watt)

LAMP: OSRAM SYLVANIA

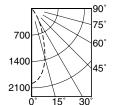
50MR16/IR/FL35/C

TRIM: Open Appearance

Shower

EFFIC: 76.4%

SC: 0.6



D	FC	L	W
4.0	124	2.5	2.5
6.0	55	3.8	3.8
7.0	40	4.4	4.4
8.0	31	5.1	5.1
9.0	24	5.7	5.7
10.0	20	6.3	6.4
12.0	14	7.6	7.6
14.0	10	8.9	8.9

ITL TEST: #58978

LAMP: OSRAM SYLVANIA

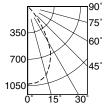
50MR16/IR/VWFL60/C

TRIM: Open Appearance

Shower

EFFIC: 73.8%

SC: 1.0



D	FC	L	W	
4.0	64	4.0	3.9	
6.0	29	6.0	5.8	
7.0	21	7.0	6.8	
8.0	16	8.1	7.8	
9.0	13	9.1	8.7	
10.0	10	10.1	9.7	
12.0	7	12.1	11.6	
14.0	5	14.1	13.6	
ITI TECT. #50004				

## **Options**

## Transformer, Wattage and Voltage

- -58 For 277 volt line input.
- -MG Magnetic (conventional) transformer instead.
- Toroidal magnetic transformer instead.

## **Lenses - Mounted Above Trim**

- -15 C#73 prismatic tempered spread lens.
- -28 UV absorbing clear tempered lens.
- -FP Frosted prismatic tempered lens

## Trims

- All white acrylic enameled finish. -30
- -31 White acrylic enameled trim flange. White oversize trim extender. Specify size.
- -46 Gasket between trim and lens.
- Dark Bronze specular self-flanged trim.

- SofTex Dark Bronze self-flanged trim. -60
- -63 Dune specular self-flanged trim.
- Wheat specular self-flanged trim.
- SofTex Clear self-flanged trim.
- -71 SofTex Dune self-flanged trim.
- Black specular self-flanged trim. -72
- -77 SofTex Pewter self-flanged trim. -79 Collar for ceilings up to 25/8" or consult factory.
- SofTex Wheat self-flanged trim. -91
- -93 Pewter specular self-flanged trim.
- Custom color/finish. Specify. Consult factory.

## Filter Holder / Filters (Specify 1 or 2)

- Filter holder with up to two filter capacity. -FI
- Amber filter.
- Clear tempered glass filter.
- Dichroic Peach filter.
- Green / Botanical filter

- -HX Hexcel louver.
- -LN Linear glass filter.
- -MB Medium Blue filter.
- Softening microprismatic filter. -PF
- Crystal prismatic filter.
- -PK Pink / Rose filter.
- -UF Ultraviolet filter.
- Filter other than shown. Specify make/model.

## Top Access

-TA For servicing from above.

## Other

- Special modification. Consult factory.
  - Air tight version. Exceeds ASTM E283 restricted airflow of 2 CFM maximum.

SUBMITTAL DATA

APPROVAL STAMP

JOB NAME

TYPE

WATTAGE **VOLTAGE** 

CATALOG NUMBER

IN NORMAL USE. Mandeuture at its option will replace or repair such faure or returd the purchase price on presen but by purchaser or any present. This warranty is supplied to the buyer in place of all other warranties, expressed or implied, written authorization from the manufacturer will render the warranty void.