

| CATALOG # | | TYPE |
|------------|---------|---------|
| JOB NAME W | VATTAGE | VOLTAGE |

1 MR16 50 WATT MAXIMUM

Open 2" Pin Hole Downlight Square • Low Voltage

Specifications

Lamp and Filter Holder

- Designed for one 12 volt MR16 lamp (by others):
 - 50 watt maximum.
- Filter holder with clear tempered glass included. See Options for additional filters (2 filter capacity).

Lampholder

- Heat resistant GX5.3 base porcelain socket.
- 300°C rated double wipe nickel plated contacts provide secure fit and optimal conductivity.
- Securely mounted within aluminum heat sink: protects lamp base, maintains secure fit.
- Insulated lead wires suitable for 250°C operation.

Lamp Module

• All aluminum for maximum heat dissipation and cool operation of entire lamp-socket-trim

WhisperPack™ Encapsulated Transformer

 Exclusive WhisperPack™ isolates and envelops transformer with proprietary heat and sound absorbing material.

- · Provides longer life and cooler, quieter operation. Easily accessible through ceiling aperture.
- Electronic dimmable stepdown (120V/12V) 90°C AC transformer. See Options for magnetic or toroidal versions and for 277 volt operation.

Pin Hole Trim

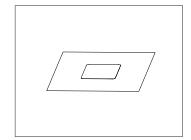
White die cast square flat aluminum. Low brightness black inner bevel and cone. Optional trim colors and finishes available.

Acrylic Enameled Aluminum Housing

- Rustproof and corrosion resistant: Exceeds 1000 hour ASTM 5% salt spray test.
- Dual housing design includes air chamber for maximum heat dissipation.
- Cool operation: Extends life of all components.
- Entire luminaire easily serviced through aperture.
- Built-in plaster flange.
- For Air Tight or Top Access, see Options.

Outlet Box and Thermal Protection

- UL listed J-box with insulated removable cover. Prewired 14GA (NEC) with 1/2" and 3/4" knockouts
- Thermal protector (per current NEC) provides



Type IC - IRS-04028

automatic cut-off if rated wattage is exceeded.

Installation

- · Recesses indoor or outdoor in covered
- Accommodates ceilings up to 11/4" thick.
- Hardware provided suitable for grid or wood joist ceilings with spacing from 141/8" to 257/8" with 5/8" vertical adjustability.
- For adjustable version see IRS-04038.

UL, C-UL (Canada) Listings

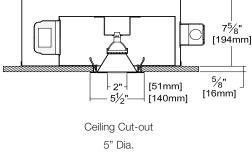
- · Wet, damp or dry locations, covered ceilings.
- Type IC. Approved for direct contact with insulation.
- Through-branch conductors (4 #12 AWG 90°C).

Three Year Limited Warranty

· Complete standard fixture.

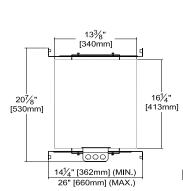
Performance at a Glance

IRS-04028: Type IC









IRS-04028 (50 Watt SP10) 5000 60 10000 15000 SC = 0.2EFFICIENCY: 55.3% ITL TEST #58949

(50 Watt NFL25) 75 1900 60 3800 45 5700 EFFICIENCY: 60.5% ITL TEST #58954

IRS-04028



For adjustable version see IRS-04038

THE KIRLIN COMPANY

3401 EAST JEFFERSON AVENUE • DETROIT, MICHIGAN 48207-4232 (313) 259-6400 • Fax: (313) 259-9409 or (313) 259-3121 • www.kirlinlighting.com

MAXIMUM WATTAGE

CATALOG NUMBER



Detailed Photometry - Installed Fixture

Photometry from I.T.L., Boulder, CO

- D: Distance (in feet) to floor or wall.
- Max. footcandles on surface within effective visual beam. (Visual beam is 50% of max. FC.)
- Effective visual beam length in feet.
- W: Effective visual beam width (in feet).

FC on Horizontal Plane

Lamp Angle



IRS-04028 (50 Watt)

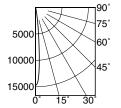
LAMP: OSRAM SYLVANIA

50MR16/IR/SP10/C

TRIM: Open Pin Hole

EFFIC: 55.3%

SC: 0.2



| D | FC | L | W |
|------|-----|-----|-----|
| 4.0 | 916 | 0.7 | 0.7 |
| 6.0 | 407 | 1.0 | 1.0 |
| 7.0 | 299 | 1.2 | 1.2 |
| 8.0 | 229 | 1.4 | 1.4 |
| 9.0 | 181 | 1.6 | 1.6 |
| 10.0 | 147 | 1.7 | 1.7 |
| 12.0 | 102 | 2.1 | 2.1 |
| 14.0 | 75 | 2.4 | 2.4 |

ITL TEST: #58949

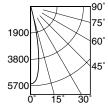
LAMP: OSRAM SYLVANIA 50MR16/IR/NFL25

TRIM: Open Pin Hole

EFFIC: 60.5%

SC: 0.3





| D | F | С | L | W |
|-----|-----|-------|-------|-----|
| 4.0 | 3 | 47 | 1.5 | 1.5 |
| 6.0 | 1 1 | 54 | 2.2 | 2.2 |
| 7.0 |) 1 | 13 | 2.6 | 2.6 |
| 8.0 | 8 (| 7 | 2.9 | 2.9 |
| 9.0 |) 6 | 9 | 3.3 | 3.3 |
| 10. | 0 5 | 6 | 3.7 | 3.7 |
| 12. | 0 3 | 9 . | 4.4 | 4.4 |
| 14. | 0 2 | 8 | 5.1 | 5.1 |
| ITI | TEC | T. #/ | 59054 | |

Options

Transformer, Wattage and Voltage

- -58 For 277 volt line input.
- -MG Magnetic (conventional) transformer instead.
- -TD Toroidal magnetic transformer instead.

Trims

- White oversize trim extender. Specify size. -32
- -35 Natural aluminum acrylic enameled finish.
- -37 Dark Bronze acrylic enameled finish.
- -38
- Black acrylic enameled finish. Gasket between trim flange and ceiling.

- -79 Collar for ceilings up to 25/8" or consult factory.
- Custom color/finish. Specify part(s). Consult factory.
- -BN Brushed satin nickel finish.

Filters (Specify 1 or 2; 1 clear provided)

- -AM Amber filter.
- -DP Dichroic Peach filter.
- Green / Botanical filter.
- Hexcel louver.
- -LN Linear glass filter.
- -MB Medium Blue filter.

- -MP Softening microprismatic filter.
- Crystal prismatic filter.
- Pink / Rose filter.
- -LIF Ultraviolet filter
- -XF Filter other than shown. Specify make/model.

Other

- Special modification. Consult factory.
- Air tight version. Exceeds ASTM E283 restricted airflow of 2 CFM maximum.

SUBMITTAL DATA

APPROVAL STAMP

JOB NAME

TYPE

WATTAGE **VOLTAGE**

CATALOG NUMBER

LIMITED WARRANTY: CATALOGED KRLIN FIXTURES ARE WARRANTIED FREE OF DEFECTS IN WORKMANSHIP OR MATERIAL FOR THREE YEARS FROM DATE OF PURCHASE, INSTALLED TO N.E.C., IN NORMAL USE, Manuacturer at his option will replace or repair such future or returned the purchase price or present placed by purchase and delegated by purchase and delegated by purchase or any present instrumental year support of the purchase of purchased and of the purchase of purchased and of the purchased or purchased or purchased and of the purchased or any purchased or purchased