

CATALOG # **TYPE** JOB NAME WATTAGE **VOLTAGE**

> 4" 1 MR16 75 WATT MAXIMUM

IRR-04011

Lensed Porthole Downlight Round • Low Voltage

Specifications

Lamp and Optional Filter Holder

- Designed for one 12 volt MR16 lamp (by others):
 - 75 watt maximum.
- For filter holders and up to 2 filters, see Options.

Lampholder

- Heat resistant GX5.3 base porcelain socket.
- 300°C rated double wipe nickel plated contacts provide secure fit and optimal conductivity.
- Securely mounted within aluminum heat sink: protects lamp base, maintains secure fit.
- Insulated lead wires suitable for 250°C

Lamp Module

• All aluminum for maximum heat dissipation and cool operation of entire lamp-socket-trim

WhisperPack™ Encapsulated Transformer

 Exclusive WhisperPack™ isolates and envelops transformer with proprietary heat and sound absorbing material.

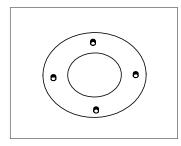
- · Provides longer life and cooler, quieter operation. Easily accessible through ceiling aperture.
- Electronic dimmable stepdown (120V/12V) 90°C AC transformer. See Options for magnetic or toroidal versions and for 277 volt operation.

Porthole Trim with Brushed Nickel Finish

· Cast aluminum, brushed satin nickel finish porthole flat trim and (4) silver finials with frosted prismatic tempered C#73 spread lens. Optional lenses, finishes, finials and Glow Rings.

Acrylic Enameled Aluminum Housing

- Rustproof and corrosion resistant: Exceeds 1000 hour ASTM 5% salt spray test.
- Shallow depth fits restricted plenums.
- Cool operation: Extends life of all components.
- Entire luminaire easily serviced through aperture.
- Built-in plaster flange.
- For Air Tight or Top Access, see Options.



Outlet Box and Thermal Protection

- UL listed J-box with insulated removable cover. Prewired 14GA (NEC) with 1/2" and 3/4"
- Thermal protector (per current NEC) provides automatic cut-off if rated temperature is

Installation

- · Recesses indoor or outdoor in covered
- · Accommodates ceilings up to 11/4" thick.
- Hardware provided suitable for grid or wood joist ceilings with spacing from 141/8" to 257/8" with 5/8" vertical adjustability.

UL, C-UL (Canada) Listings

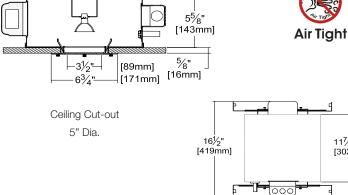
- · Wet, damp or dry locations, covered ceilings.
- Through-branch conductors (6 #12 AWG 90°C).

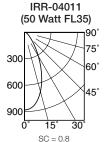
Three Year Limited Warranty

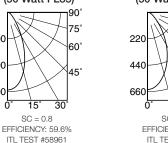
· Complete standard fixture.

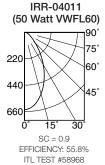
Performance at a Glance

IRR-04011











THE KIRLIN COMPANY

14¹/₄" [362mm] (MIN.) 26" [660mm] (MAX.)

11⁷/₈" sq [302mm]

3401 EAST JEFFERSON AVENUE • DETROIT, MICHIGAN 48207-4232 (313) 259-6400 • Fax: (313) 259-9409 or (313) 259-3121 • www.kirlinlighting.com

MAXIMUM WATTAGE

CATALOG NUMBER



Detailed Photometry - Installed Fixture

Photometry from I.T.L., Boulder, CO

D: Distance (in feet) to floor or wall.

Max. footcandles on surface within effective visual beam. (Visual beam is 50% of max. FC.)

Effective visual beam length in feet.

Effective visual beam width (in feet).

FC on Horizontal Plane

Lamp Angle



IRR-04011 (50 Watt)

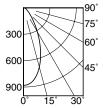
LAMP: OSRAM SYLVANIA

50MR16/IR/FL35/C

TRIM: Lensed Porthole

EFFIC: 59.6% SC: 0.8





D	FC	L	W
4.0	55	3.1	3.1
6.0	25	4.6	4.6
7.0	18	5.4	5.4
8.0	14	6.2	6.2
9.0	11	6.9	6.9
10.0	9	7.7	7.7
12.0	6	9.2	9.2
14.0	5	10.8	10.8
ITL TEST:		#5896	1

LAMP: OSRAM SYLVANIA 50MR16/IR/VWFL60/C

TRIM: Lensed Porthole

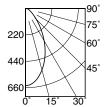
EFFIC: 55.8% SC: 0.9



-46

-79

-94



Gasket between trim flange and ceiling.

Collar for ceilings up to 25%" or consult

Custom color/finish. Specify. Consult factory.

D	FC	L	W
4.0	40	3.4	3.4
6.0	18	5.2	5.2
7.0	13	6.0	6.0
8.0	10	6.9	6.9
9.0	8	7.7	7.7
10.0	6	8.6	8.6
12.0	4	10.3	10.3
14.0	3	12.0	12.0
ITI T	#5906	0	

Options

Transformer, Wattage and Voltage

For 277 volt line input.

-MG Magnetic (conventional) transformer instead

-TD Toroidal magnetic transformer instead.

Lenses - Mounted in Porthole Trim

C#73 prismatic tempered spread lens. -15

-18 Flat opal glass lens.

-ML Microprismatic clear tempered lens.

Porthole Trims

White acrylic enameled finish. -30

-32 White oversize trim ring. Specify O.D.

-33 Decorative tempered glass Glow Ring suspended trim assembly.

Natural aluminum acrylic enameled finish. -37 Dark Bronze acrylic enameled finish.

-38 Black acrylic enameled finish.

-BLF

-BRF Brass finial finish. Cone shaped finials. Silver finish standard or select optional finish.

Gasket between trim and lens.

-CUF

Black finial finish.

Custom color finial finish. -ROF Round shaped finials. Silver finish standard

or select optional finish. -WHF

factory.

White finial finish. Non-conductive spring clip sleeves to -NC minimize risk of electric shock.

Filter Holder / Filters (Specify 1 or 2)

Filter holder on lamp or see Option -TF.

-AM Amber filter.

-CL Clear tempered glass filter. Dichroic Peach filter.

-GE Green / Botanical filter.

Hexcel louver. -HX

-LN Linear glass filter.

Medium Blue filter. -MB -MP Softening microprismatic filter.

-PF Crystal prismatic filter.

-PK Pink / Rose filter.

-TF Trim mounted filter holder instead.

-UF Ultraviolet filter.

Filter other than shown. Specify make/ -XF model.

Top Access

For servicing from above.

Other

Special modification. Consult factory. -99

Air tight version. Exceeds ASTM E283 restricted airflow of 2 CFM maximum.

SUBMITTAL DATA

APPROVAL STAMP

JOB NAME

TYPE

WATTAGE **VOLTAGE**

CATALOG NUMBER

, IN NORMAL USE. Manufacturer at his option will replace or repair ed by purchaser or any person. This warranty is supplied to the buyer in written authorization from the manufacturer will render the warranty void

WARPANTY, CATAL OGED KIRLIN RYTURES ARE WARPANTIED FREE OF DEFECTS OF THE WORK MANSHIP OR RAVITED ARE SHOWN DATE OF THE O