

CATALOG # **TYPE** JOB NAME WATTAGE **VOLTAGE**

> 4" 1 MR16 75 WATT MAXIMUM

IRR-04001

Open Downlight • Round • Low Voltage

Specifications

Lamp and Filter Holder

- Designed for one 12 volt MR16 lamp (by others):
 - 75 watt maximum.
- Filter holder with clear tempered glass included. See Options for trim mounted holder; other filters.

Lampholder

- Heat resistant GX5.3 base porcelain socket.
- 300°C rated double wipe nickel plated contacts provide secure fit and optimal conductivity.
- Securely mounted within aluminum heat sink: protects lamp base, maintains secure fit.
- Insulated lead wires suitable for 250°C operation.

Lamp Module

• All aluminum for maximum heat dissipation and cool operation of entire lamp-socket-trim module.

WhisperPack™ Encapsulated Transformer

 Exclusive WhisperPack™ isolates and envelops transformer with proprietary heat and sound absorbing material.

- · Provides longer life and cooler, guieter operation. Easily accessible through ceiling aperture.
- Electronic dimmable stepdown (120V/12V) 90°C AC transformer. See Options for magnetic or toroidal versions and for 277 volt operation.

Trim

• Specular, clear aluminum self-flanged downlight cone. Optional SofTex finishes, colors, Glow Rings and white flange versions available.

Acrylic Enameled Aluminum Housing

- Rustproof and corrosion resistant: Exceeds 1000 hour ASTM 5% salt spray test.
- Shallow depth fits restricted plenums.
- Cool operation: Extends life of all components.
- Entire luminaire easily serviced through aperture.
- Built-in plaster flange.
- For Air Tight or Top Access, see Options.

Outlet Box and Thermal Protection

UL listed J-box with insulated removable



• Thermal protector (per current NEC) provides automatic cut-off if rated temperature is exceeded.

Installation

- · Recesses indoor or outdoor in covered locations.
- Accommodates ceilings up to 11/4" thick.
- Hardware provided suitable for grid or wood joist ceilings with spacing from 141/8" to 257/8" with 5/8" vertical adjustability.
- For adjustable version see IRR-04013.

UL, C-UL (Canada) Listings

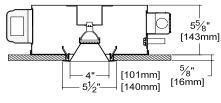
- Wet, damp or dry locations, covered ceilings.
- Through-branch conductors (6 #12 AWG

Three Year Limited Warranty

· Complete standard fixture.

Performance at a Glance

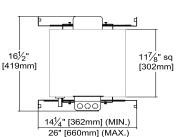
IRR-04001



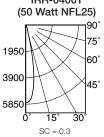
Ceiling Cut-out 5" Dia.



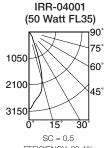
Air Tight



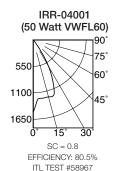
IRR-04001



FEFICIENCY: 79.6% ITL TEST #58955



FFFICIENCY: 82 4% ITL TEST #58960



Exceptional **Energy Efficiency**

For adjustable version see IRR-04013

THE KIRLIN COMPANY

3401 EAST JEFFERSON AVENUE • DETROIT, MICHIGAN 48207-4232 (313) 259-6400 • Fax: (313) 259-9409 or (313) 259-3121 • www.kirlinlighting.com

MAXIMUM WATTAGE

CATALOG NUMBER

IRR-04001



Detailed Photometry - Installed Fixture

Photometry from I.T.L., Boulder, CO

- D: Distance (in feet) to floor or wall.
- Max. footcandles on surface within effective visual beam. (Visual beam is 50% of max. FC.)
- Effective visual beam length in feet.
- W: Effective visual beam width (in feet).

FC on Horizontal Plane

Lamp Angle

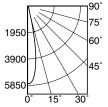
IRR-04001 (50 Watt)

LAMP: OSRAM SYLVANIA 50MR16/IR/NFL25

TRIM: Open Specular

EFFIC: 79.6% SC: 0.3





D FC w 357 1.5 6.0 158 22 22 7.0 116 2.6 2.6 8.0 89 3.0 3.0 9.0 70 3.3 3.3 10.0 57 3.7 3.7 12.0 40 44 44 14.0 29 5.2 5.2

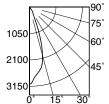
ITL TEST: #58955

LAMP: OSRAM SYLVANIA 50MR16/IR/FL35/C

TRIM: Open Specular

EFFIC: 82.4% SC: 0.5





D	FC	L	٧v
4.0	191	2.4	2.4
6.0	85	3.6	3.6
7.0	62	4.2	4.2
8.0	48	4.8	4.8
9.0	38	5.4	5.4
10.0	31	6.0	6.0
12.0	21	7.2	7.2
14.0	16	8.3	8.3

ITL TEST: #58960

LAMP: OSRAM SYLVANIA

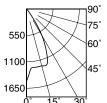
50MR16/IR/VWFL60/C

EFFIC: 80.5%

TRIM: Open Specular

SC: 0.8





D	FC	L	W
4.0	94	3.7	3.7
6.0	42	5.5	5.5
7.0	31	6.4	6.4
8.0	23	7.3	7.3
9.0	19	8.3	8.3
10.0	15	9.2	9.2
12.0	10	11.0	11.0
14.0	8	12.9	12.9
ITL T	EST:	#5896	7

Options

Transformer, Wattage and Voltage

- -58 For 277 volt line input.
- -MG Magnetic (conventional) transformer instead.
- -TD Toroidal magnetic transformer instead.

Trims

- -30 All white acrylic enameled cone.
- -31 White acrylic enameled cone flange.
- -32 White oversize trim ring. Specify O.D.
- Decorative tempered glass Glow Ring suspended trim assembly.
- Gasket between trim flange and ceiling.
- -59 Dark Bronze specular self-flanged cone.
- -60 SofTex Dark Bronze self-flanged cone.
- Dune specular self-flanged cone.

- -69 Wheat specular self-flanged cone.
- SofTex Clear self-flanged cone. -70 -71
- SofTex Dune self-flanged cone.
- Black specular self-flanged cone.
- -77 SofTex Pewter self-flanged cone.
- -79 Collar for ceilings up to 25/8" or consult factory.
- SofTex Wheat self-flanged cone.
- Pewter specular self-flanged cone.
- Custom color/finish. Specify. Consult factory. -94

Filters (Specify 1 or 2; 1 clear provided)

- Dichroic Peach filter.
- -GF Green / Botanical filter.
- -HX Hexcel louver.
- Linear glass filter.

- -MB Medium Blue filter.
- Softening microprismatic filter.
- -PF Crystal prismatic filter.
- Pink / Rose filter.
- Trim mounted filter holder instead.
- Ultraviolet filter
- Filter other than shown. Specify make/model.

Top Access

-TA For servicing from above.

Other

- Special modification. Consult factory.
- Air tight version. Exceeds ASTM E283 restricted airflow of 2 CFM maximum.

SUBMITTAL DATA

APPROVAL STAMP

JOB NAME

TYPE

WATTAGE **VOLTAGE**

CATALOG NUMBER

IN NORMAL USE. Nandecture at its option will replace or repair such faure or retund the punchase price on presen edity punchaser or any preson. This warranty is supplied to the buyer in place of all other warranties, expressed or implied, written authorization from the manufacturer will render the warranty odd.

WARPANTY, CATAL OGED KIRLIN RYTURES ARE WARPANTIED FREE OF DEFECTS OF THE WORK MANSHIP OR RAVITED ARE SHOWN DATE OF THE O