

# Gazelle Express

1000 - 2000 Lumens • Type IC • Wet Location

**Lighting Innovators Since 1895** 



Kirlin Quality Recessed LED Luminaires Ship Complete within 5 Business Days

## LED Integrated Series **KIRLIN** Gazelle Express



-2000L SERIES PERFORMANCE

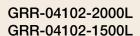
-2000L SERIES PERFORMANCE

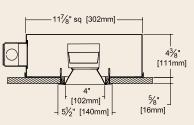
www.kirlinlighting.com

Type IC • 1% Dimming • 3500°K Standard • 2000 or 1500 Delivered Lumens

### 4" LED Downlight







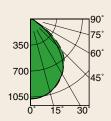
rc (f)

### **1988 LUMENS**

20.3W

WFL

SC: 1.2 LPW: 98



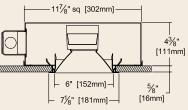
### Cone of Light ▲

$\triangleright$				
Dist.	/ FC \	Dia.		
6	28.3	7.2		
8	15.9	9.6		
10	10.2	12.0		
12	7.1	14.4		
/ 14	5.2	16.8		
/ 16	4.0	19.2	1	

### 6" LED Downlight



GRR-06103-2000L GRR-06103-1500L



### **1984 LUMENS**

19.9W

WFL

SC: 1.2 LPW: 100

### 90° 75° 350 60 700 1050

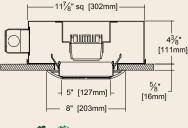
### Cone of Light A

		$\bigcirc$	
[	Dist.	/ FC \	Dia.
	6	27.7	7.3
	8	15.6	9.8
	10	10.0	12.2
	12	6.9	14.7
1	14	5.1	17.1
$\angle$	16	3.9	19.5

### 5" LED "Dead Front" **Shower Light**



GRR-05110-2000L GRR-05110-1500L



rc (f)

#### **1351 LUMENS**

20.3W

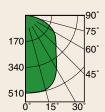
WFL

SC: 1.2

LPW: 67

### -2000L SERIES PERFORMANCE

-2000L SERIES PERFORMANCE

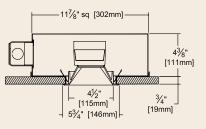




### 4" Square LED Downlight



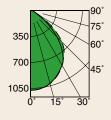
GRS-04142-2000L GRS-04142-1500L



IC

20.2W WFL SC: 1.2 LPW: 103

**2087 LUMENS** 



#### Cone of Light ▲ FC Dia. Dist. 29.9 16.8 7.5 14.2 19.0

### LED Discrete Series KIRLIN Gazelle Express

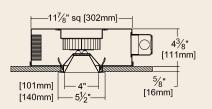
www.kirlinlighting.com

Type IC • 10% Dimming • 3500°K Standard • 2000, 1500, or 1000 Delivered Lumens

### 4" Round Downlight

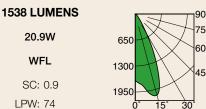


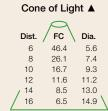
GRR-04202-2000L GRR-04202-1500L GRR-04202-1000L





### -1500L SERIES PERFORMANCE

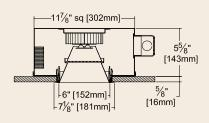




### 6" Round Downlight



GRR-06203-2000L GRR-06203-1500L GRR-06203-1000L





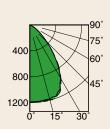
### **1855 LUMENS**

25.7W WFL

SC: 1.2

LPW: 72

### -2000L SERIES PERFORMANCE



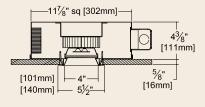
Cone or Light			
$\triangleright$			
Dis	t. / FC	Dia.	
6	32.9	7.1	
8	18.5	9.5	
10	11.9	11.8	
12	8.2	14.2	
/ 14	6.1	16.6	
	4.6	18.9	

Conc of Light A

### 4" Lensed Downlight



GRR-04205-2000L GRR-04205-1500L GRR-04205-1000L





#### **1363 LUMENS**

21.0W WFL

SC: 1.1

LPW: 65

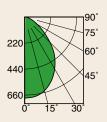
**1514 LUMENS** 21.2W

WFL

SC: 1.1

LPW: 71

### -1500L SERIES PERFORMANCE

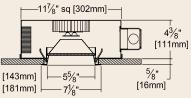


Cone of Light ▲			
Dist.	FC	Dia.	
6	18.9	6.6	
8	10.6	8.8	
10	6.8	11.1	
12	4.7	13.2	
, 14	3.5	15.4	
	2.7	17.6	

### 6" Lensed Downlight



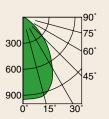
GRR-06219-2000L GRR-06219-1500L GRR-06219-1000L



			4 <sup>3</sup> / <sub>8</sub> " [111mm]
143mm] 181mm]	5 <sup>5</sup> / <sub>8</sub> "——7 <sup>1</sup> / <sub>8</sub> "——	[16	mm]



### -1500L SERIES PERFORMANCE



Cone or Light			
Dist.	FC	Dia.	
	/ 1		
6	26.4	6.6	
8	14.8	8.8	
10	9.5	11.0	
12	6.6	13.2	
, 14	4.8	15.4	
/ 16	3.7	17.6	

O--- - 6 | :-- b4 A

# Gazelle Express

### **Program Details**

- 8 specification quality, shallow depth, energy efficient LED luminaires.
- Luminaires standard with 0-10V dimming down to 1% or 10%, LM-80 qualified, LM-79 certified photometry, multi-voltage (120-277V). Standard 3500°K and wide flood distribution.
  See Options for other Color Temperatures and Distributions.
- UL, C-UL Listed: Wet, Damp, Dry Locations, Covered Ceilings and Type IC.
- Options (See individual Submittal Sheets for availability):
  - -45 Gasket between trim flange and ceiling
  - -46 Gasket between lens and trim
  - -30K 3000°K color temperature instead of 3500°K
  - -41K 4100°K color temperature instead of 3500°K
    - -El Remote emergency inverter for 100% rated lumen output; 120 or 277V, 60 Hz input; specify voltage
  - -MFL Medium flood distribution
  - -NFL Narrow flood distribution
  - -SPT Spot distribution
- Orders received by 10:00 AM (Eastern time) ship by 5:00 pm within 5 business days.
- Consult Factory for quantities greater than 200 units.
- Freight allowed: Over \$8000.

For additional options, see LATITUDES LED Lighting Catalog

Please consult www.kirlinlighting.com for the most current and complete luminaire and Gazelle Express information







MADE₩USA





### THE KIRLIN COMPANY

3401 East Jefferson Avenue • Detroit, MI 48207-4232 www.kirlinlighting.com • 313-259-6400